


Mathematical LITERACY

SELF STUDY GUIDE BOOKLET 2A MEASUREMENT


















0 0 0 0 0 0

Introduction (to be provided, generic for all study guides) How to use this self-study guide Measurement	3 4-5
	4-5
Measurement	
.1 Key concepts	6-7
.2 Conversion	8-16
.3 Calculating Perimeter, Area and volume	17-41
Solutions to practice questions	
Conversion Practice Questions	42-45
Calculating Perimeter, Area and volume Practice Questions	45-57
Examination guidance	58-60
Study and Examination Tips	61
References	62
Advantadamente	63
2.	1 Conversion Practice Questions 2 Calculating Perimeter, Area and volume Practice Questions Examination guidance Study and Examination Tips

1. Introduction

The declaration of COVID-19 as a global pandemic by the World Health Organisation led to the disruption of effective teaching and learning in many schools in South Africa. The majority of learners in various grades spent less time in class due to the phased-in approach and rotational/alternate attendance system that was implemented by various provinces. Consequently, the majority of schools were not able to complete all the relevant content designed for specific grades in accordance with the Curriculum and Assessment Policy Statements in most subjects.

As part of mitigating against the impact of COVID-19 on the current Grade 12, the Department of Basic Education (DBE) worked in collaboration with subject specialists from various Provincial Education Departments (PEDs) developed this Self-Study Guide. The Study Guide covers those topics, skills and concepts that are located in Grade 12, that are critical to lay the foundation for Grade 12. The main aim is to close the pre-existing content gaps in order to strengthen the mastery of subject knowledge in Grade 12. More importantly, the Study Guide will engender the attitudes in the learners to learning independently while mastering the core cross-cutting concepts.



2. How to use this Self Study Guide?

- This study guide covers selected sections of Measurement which form part of paper 2.
- The topic is drawn from the CAPS Grade 10 12 curriculum. Selected sections are presented in the following way:
 - What you should know at the end of the section.
 - Explanation of key concepts.
 - o Summary/Notes.
 - Worked examples.
 - o Practice questions.
 - Solutions to practice questions.
- Mathematical Literacy is a highly contextualised subject. Whilst every effort has been taken to
 ensure that skills and concepts you will be examined on are covered in this study guide, it is in
 fact the context used in the examination that will determine how these skills and concepts are
 assessed.
- This study guide covers all the cognitive levels.
- Go through the worked examples on your own.
- Do practice examples on your own. Then check your answers.
- Read symbols and explanation table below to understand how marks are allocated.

Symbol	Explanation
M	Method
M/A	Method with accuracy
MCA	Method with consistent accuracy
CA	Consistent accuracy
Α	Accuracy
С	Conversion
S	Simplification
RT/RG/RD	Reading from a table/graph/diagram
SF	Correct substitution in a formula
0	Opinion/Example/Definition/Explanation
Р	Penalty, e.g. for no units, incorrect rounding off, etc
R	Rounding off
NPR	No penalty for rounding
NPU	No penalty for the units
AO	Answer only, if correct, full marks

- Reward yourself for things you get right.
- If any of your answers are incorrect, make sure that you understand where you went wrong, before moving on to the next section.
- The study guide covers both generic and subject specific examination tips. You are expected to read and understand the tips, so that you are able to study more effectively.



3. Measurement

3.1.1 Key Concepts

TERM	MEANING				
Area	The amount of two-dimensional space occupied by a2-D shape. The area of a shape is				
DODMAG	the size of its surface.				
BODMAS	Brackets, of/orders (powers, squares, etc.), division, multiplication, addition, subtraction.				
	A mnemonic (reminder) of the correct order in which to do mathematical operations.				
Body mass index (BMI)	A number calculated from an adult's weight and height, expressed in units of kg/m ²				
D 101	11. 24				
Breadth	How wide something is. From the word "broad".				
Capacity	The amount of space available to hold something. OR A measure of the volume a				
	hollow object can hold – usually measured in litres.				
Circle	A closed cure that is everywhere the same distance from the middle point.				
Circumference	Distance around a circle / the perimeter of a circle.				
Conversion	A change from one system / unit to another.				
Cubed	The power of three; multiplied by itself three times.				
Cubic	Shaped like a cube; having been multiplied by itself three times.				
Cylinder	A 3-dimensional object with congruent parallel sides and bases are circles.				
	A tall shape with parallel sides and a circular cross-section – think of a log of wood, for				
	example, or a tube.				
Degrees Celsius	Unit used to measure temperature in most countries.				
Diameter	A straight line passing through the centre of a circle and touching the circle at both ends,				
	thus dividing the circle into two equal halves.				
Dimension	A measurable extent, e.g. length, breadth, height, depth, time. Physics, technical: the				
	base units that make up a quantity, e.g. mass (kg), distance (m), time (s).				
Distance	How far it is from one place to another, e.g. from one town to another or from one point				
	to another point.				
Growth Charts	Graphs consisting of a series of percentile cures that show the distribution of the growth				
	measurements of children.				
Imperial System	A system of measurement using inches, pounds, feet, gallons and miles.				
Length	The measurement between two points, in a straight line, e.g. the length of a room.				
Measure	Using an instrument to determine size, weight etc.				
Measuring	Determine the value of a quantity directly, e.g. reading the length of an object from a				
	ruler or the mass of an object from a scale.				
Metric System	A system of measurement that uses metres, litres, kilograms, etc.				
	A measurement system, using a base of 10 (i.e. all the units are divisible by 10).				
Perimeter	The total distance around the boundary or edge that outlines a specific shape.				
Pi	π , the Greek letter p, the ratio of the circumference of a circle to its diameter. A constant				
	without units, value approximately 3,142.				
Radius	The distance from the centre of the circle to any point on the circumference of the circle.				
Scale	An instrument that is used to measure the weight of an object.				
Surface Area	The area of all the faces / surfaces of an object added together.				
Volume	The amount of 3-D space occupied by an object. It is measured in cubic units.				
Weight	An indication of how heavy an object is.				



3.1.2 Conversion

Objectives

By the end of this section, leaners must be able to: :

- Express measurement values and quantities in units appropriate to the context
- Estimate lengths and or measure lengths of objects accurately to complete tasks
- Estimates distance and or measure distance accurately between objects/position in space using appropriate maps and scale.
- Measure out quantities to complete tasks
- Calculate the cost of a certain amount of product
- Calculate the values using a formulae involving mass

Summary

Metric conversions

You need to memorise the conversions between metric units.

Length

Conversion factors for length

10 millimetres (mm) = 1 centimetre (cm)

1 000 millimetres (mm) = 1 metre (m)

100 centimetres (cm) = 1 metre (m)

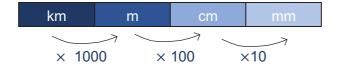
1 000 metres (m) = 1 kilometre (km)

General method:

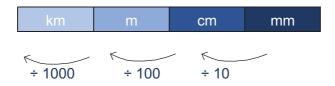
- BIG unit down to a SMALLER unit MULTIPLY by the conversion factor
- SMALL unit up to a BIGGER unit DIVIDE by the conversion factor



Conversion diagram



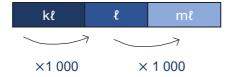
We can also reverse it to find lengths in larger units:



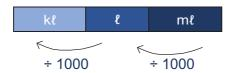
Volume

Conversion factors for volume 1 000 millilitres ($m\ell$) = 1 litre (ℓ) 1 000 litres (ℓ) = 1 kilolitre ($k\ell$)

Here is a visual representation of converting between units of volume:



And you can also reverse it:



Weight

Conversion factors for weight 1 000 mg (mg) = 1 gram (g) 1 000 grams (g) = 1 kilogram(kg) 1 000 kilograms (kg) = 1 tonne (t)



Here is a visual representation of converting between units of weight:



And one can also reverse it:



Conversion involving imperial Units of Length and Distance

From METRIC to IMPERIAL 1 cm = 0,3937 inches (in) 1 m = 1,0936 yards (yd.) 1 km = 0,6214 miles (mi) 1 m = 3,2808 feet (ft.)

From IMPERIAL to METRIC 1 inch (in) = 2,54 cm 1 yard (yd.) = 0,9144 m 1 mile (mi) = 1,6093 km 1 foot (ft.) = 0,3048 m

Cooking conversion

Conversions for cooking and baking
1 cup = 250 mℓ
1 tablespoon (tbsp.) = 15 mℓ
1 teaspoon (tsp) = 5 mℓ



Temperature conversion

$$^{\circ}$$
C = ($^{\circ}$ F - 32) × $\frac{5}{9}$

$${}^{\circ}F = (\frac{9}{5} \times {}^{\circ}C) + 32$$

Worked example 1

Mary needs to measure the length of a sliding door, to find out how much material she must buy to make a curtain. The curtain material cost R89.99 per metre on sale, sold only in half metres.

- **1.1** Mary estimates the length of a sliding door to be 1, 5 metres long (using her arm). If Mary goes to the shop with this estimate
 - **1.1.1** How many metres of material should she buy?
 - **1.1.2** How much would the material cost?
- 1.2 Mary decides to double-check her estimated measurement before she buys the material and so she uses her tape measure to accurately measure the length of a sliding door. She determines that the sliding door is actually 4, 2 m long.
 - **1.2.1** Calculate the total length of the material in metre that she needs to buy.
 - **1.2.2** Calculate the cost of the material.
 - 1.2.3 If she pays with R405, how much change will she get and why that amount?

Solutions

```
1.1.1 1.5 m
```

OR

$$Cost = R89.99 \times 1.5 = R 134.99$$

1.2.1 4,5 m

OR

1.2.3 She will get R0, 10 change since we don't have R0, 05 and R0, 01 circulating in our economy anymore.



Worked example 2

Francis Mohapanele Primary school has two classrooms. The two classrooms need to be sanitised. A 25 litre container of sanitizer costs R575, 00. The school needs to buy 75 containers.

- **1.1** Calculate the total cost of the sanitizers?
- **1.2** How many millilitres of sanitizers will they buy in total?

Solutions

```
1.1 R575,00 × 75
= R43 125

1.2 = 75 \times 25
= 1 \cdot 875 \cdot \ell
1 \ell = 1000 \cdot m \cdot \ell
= 1 \cdot 875 \times 1000 \cdot m \cdot \ell
= 1 \cdot 875 \times 000 \cdot m \cdot \ell
```

Worked example 3

It is recorded that Javier Sotomayor of Cuba is the current men's record holder in long jump with a jump of 245 cm whereas Stefka Kostadinova of Bulgaria is the women 's record holder with a jump of 2090 mm.

- **3.1** Determine with calculations who is the longest jumper between the two.
- 3.2 Calculate how many feet (ft) did Javier Sotomayor jump if 1m = 3, 2808 feet.
- 3.3 Calculate how many inches(in) did Stefka Kostadinova jump if 1 inch = 2,54 cm.

Solutions

3.1 Javier Sotomayor: 245 cm

To convert cm to mm: we multiply by 10 (Bigger unit to smaller unit) $245 \text{ cm} \times 10 = 2450 \text{ mm}$ Javier Sotomayor is the longest jumper.

3.2 Stefka Kostadinova jumped 2090 mm

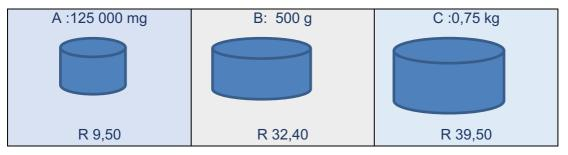
We need to convert mm to m
To convert from mm to m: we divide by 1000 (Smaller unit to bigger unit) $2090 \text{ mm} \div 1000 = 2.09 \text{ m}$ $2.09 \text{ m} = 2.09 \times 3.2808 = 6.86 \text{ ft}$ (Bigger unit to smaller unit)

3.3 Javier Sotomayor jumped 245 cm.

To convert from cm to inches : we divide cm by 2,54 (Smaller unit to bigger unit) $245 \text{ cm} \div 2,54 = 96,46 \text{ in}$

Worked example 4

Three friends bought sugar tins with different prices shown below.



[adapted from answer series grade 12]

Which sugar tin is the most economical?

Solutions

125 000 mg = 125 000 ÷ 1000 = 125 g

A: Cost per gram = R $9,50 \div 125 g = R \ 0,076/g$

Cost per gram = R 32, $40 \div 500 \text{ g}$ = R 0,0648/g

B: Convert kg to $g = 0.75 \text{ kg} \times 1000 = 750 \text{ g}$

C: Cost per gram = R $39,50 \div 750 \text{ g} = R 0,052/g$

Therefore C - 0, 75 kg of sugar cost less than the other two bottles.

Practice Questions

Question 1

John is preparing for a union meeting that he will host on Friday afternoon. Including himself, the union consist of 8 members. He decided to make the Vetkoek with curried mince.

TABLE 1: RECIPE OF VETKOEK WITH CURRIED MINCE

Vetkoek	Curried mince	
2 cups plain flour	250 g beef mince	
7g instead yeast	2 large potatoes	
1 cup lukewarm water	1 large onion	
1 teaspoon salt	1 large carrot	
1 teaspoon sugar	2 large tomatoes	
Sunflower oil	2 tablespoon chutney	
	1 tablespoon olive oil	
	1 cube beef stock	

Frying temperature for vetkoek (Fat Cakes) is 350°C for 30 minutes.

[adapted from foodleclub.com/vetkoek-and-curried-mince]

- John bought $\frac{1}{2}$ kg of plain flour. Will the flour be enough for the vetkoek with curried mince? (Hint: 1 cup = 120 g)
- 1.2 Convert the frying temperature of 350°C to °F.

 The following formula may be used: °F = $(\frac{9}{5} \times ^{\circ}C) + 32$ (2)
- John fries the vetkoeks for 30 minutes. If he puts the pan in the oven at 08:43, at what time must he take them out of the oven? (2)

Question 2

Jabu owns a supermarket in Barkly west. He buys his stock from a wholesaler in Kimberley. Below is some of the stock he buys monthly.



10 kg Tastic rice Cost Price: R174,99 Selling price: R192,49



5 kg Iwisa Samp Cost Price: R53,49 Selling Price: R58,84



155 g of Lucky Star pilchards

Cost Price: R12,99

Selling Price R 14,30

[adapted from Northern Cape June Paper 1 Nov 2019]

Use information above to answer the questions that follow:

- **2.1** Convert 155 g to kg. (2)
- 2.2 Determine the profit he will make if he sells a tin of Luck Star pilchards. (3)
- 2.3 He buys a 5 kg lwisa samp and repacks the samp into 125 g packets. Determine how many packets will be able to get from one pack of 5kg samp. (3)
- 2.4 If the 10 kg Tastic rice is divided into 8 smaller packets. Calculate the selling price of ONE small packet. (2)

Question 3

Nkgono sews dresses for children. The material costs R120, 50 per metre and she needs 3 metres of material to make a dress for a 6-year old, 4, 5 metres to make a dress for a 7-year old and 5 metres to make a dress for 10-year old. The embroidery cotton costs R15, 25 for a roll of 4 metres. She uses 3 rolls of cotton per dress.

Use above information to answer the questions that follows

- 3.1 How many metres of material will she need to make the above 3 dresses? (2)
- **3.2** What will the material cost for the three dresses? (2)
- 3.3 Calculate in centimetre the length of the embroidery cotton that Nkgono is going to use when sewing one dress. (3)
- **3.4** Calculate the total amount that she will pay for the embroidery cotton? (2)
- 3.5 What is the total cost of a dress for a 10 year old? (3)

Question 4

Jappie will win a club cycling cup if he is able to log at least 600 km of cycling distance in eight months period. He cycles the Vineyard Race in January (70 miles); the Ocean-to-Ocean Race in March (130 000 yards); the Karoo Fun Race in April (888 500 feet); and the Charity Fun Sprint in June (5 832 154 inches).

NOTE:

1 km = 0,6214 miles 1m = 3,281 feet 1 yard = 0,9144 metres 1 inch = 2,54 cm

Use the information above to answer the questions that follow

4.1	Calculate in km the distance cycled in Vineyard Race.	(2)
4.2	Calculate in km the distance cycled in Ocean to Ocean Race.	(2)
4.3	Calculate in km the distance cycled in Karoo Fun Race.	(3)
4.4	Calculate in km the distance cycled Charity Fun Sprint.	(3)
4.5	Verify with calculations whether Jappie will be able to win the club cycling cup.	(3)

3.1.3 CALCULATING PERIMETER, AREA AND VOLUME

Objectives

In this topic learners need to:

- Solve problems and complete tasks/project
- Determining and/or calculating appropriate quantities of materials needed to complete a task.
- Calculate the cost of materials needed to complete a task.
- Determine the required budget for a given project.
- Make a choice regarding costs and/or quantities and/or materials used in order to complete the task within a given budget.

Summary

Formula	Shape
Rectangle Perimeter =2 × length + 2 × width Area = Length × width	ℓ w
Square Perimeter = $4 \times \text{length or } 4 \times \text{side}$ $\text{side} \times \text{side} = \text{side}^2$	s s
Triangle Perimeter = Length 1 + length 2 + length 3 Area = ½ base × perpendicular height	s h s b s

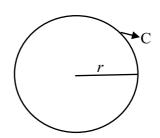
Circle

Circumference = $\pi \times (2 \times radius)$

OR

Circumference = $\pi \times diameter$

Area = $\pi \times r$ adius²



Volume


Shape	Volume	Diagram
Rectangular box	$V = \mathscr{E} \times b \times h$	b P
Cylinder	$V = \pi \times r^2 \times h$	

WORKED EXAMPLES

Worked example 1

Uncle Joe bought a house and decided to do renovations in the lounge area. He plans to change the wall panels on one of the walls in this room.

Below is the plan of the lounge



Use the above information to answer the questions that follow


1.1 Calculate the perimeter of the part of the wall that needs to be decorate The following formula may be used:

Perimeter = $2 \times (Length \times Width)$

1.2 Calculate the area of the wall that is going to be decorated with wall panels. The following formula may be used:

Area = Length \times Breadth

1.3 Uncle Joe is decorating the wall with the ceiling panels



- **1.3.1** How many wall panels will be needed for the wall? Give your answer to the nearest whole number.
 - The following formula may be used:

Wall panels needed =
$$\frac{\text{Area of the wall to be decorated}}{1.5 \,\text{m}^2}$$

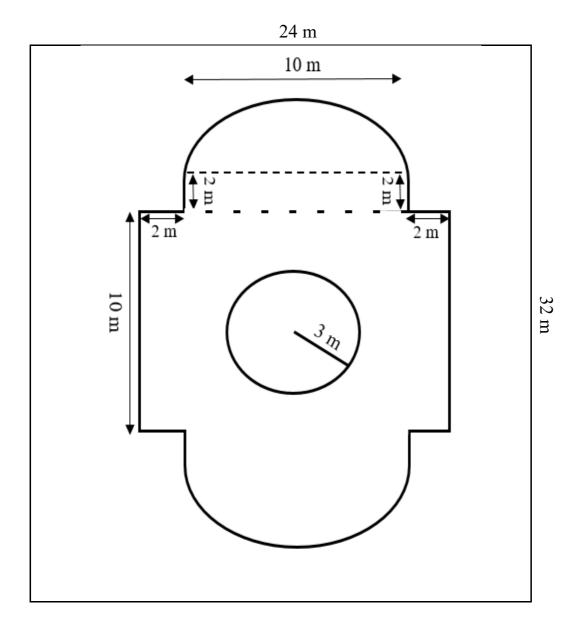
- **1.3.2** The area of the part of the ceiling that is going to be decorated is 45 m². Determine how many packs of ceiling panels must uncle Joe buy if there are FOUR pieces in a pack
- **1.3.3** The colour of the wall panels is white and uncle Joe's lounge is orange. He bought the same colour paint to paint the wall panels. The paint that he wants to use can cover approximately 9 m² per litre. How many litres of paint must he buy?

Solutions

- 1.1 $P = 2 \times (8 + 4,5)$ = 25 m
- 1.2 $A = 8 \times 4.5$ = 36 m²
- **1.3.1** 36 ÷ 1.5 = 24 panels
- **1.3.2** 45 ÷ 1= 45 pieces 45 ÷ 4 = 11,25 packs = 12 packs
- 1.3.3 $36 \div 9 = 2,72222$ = 4 litres of paint

Worked example 2

The following pond is made of rectangular shape at the center and two semi-circular shapes on the either side as shown below. The centre circle (has a radius of 3 m) in the middle indicates where the statue will be erected. The area around the pond is paved by bricks



Use information above to answer questions that follow.

2.1 A protective fence must be erected around the pond. Determine the perimeter to be covered by the fence.

This formula may be used: **Perimeter of rectangle = 2(I + b)**

2.2 Currently, the quantity and cost of paint is as follows

Quantity	Cost
5 litre	R 475,00
10 litres	R580,00
20 litres	R998,00

[source:builders.co.za]


- 2.2.1 One litre of paint covers one coat of paint on 3m² of the wall. Determine the number of litres of paint to cover all the inside walls of the pond.
- **2.2.2** Determine the tin size (tin of paint) that is the cheapest per litre
- **2.2.3** Provide an advice on the size of the tin that will be most economical


Solutions

Therefore it is economical to purchase the 20L tin

Worked example 3

Julia buys some material to make dish cloths and tea towels which she uses at her catering project. The material she bushas a fixed width of 120 cm and is cut into any required length. She cuts the material into rectangular pieces of 30 cm \times 45 cm to make the tea towels and 30 cm \times 30 cm to make the dish cloths, as shown in the photographs below.





Dish Cloth

Tea Towel

Use information above to answer the questions that follow.

3.1 Calculate the area of the material needed to make ONE tea towel. You may use the formula:

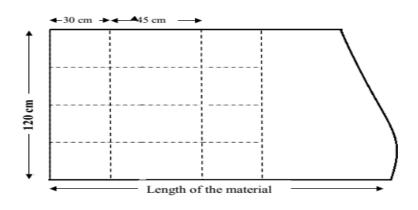
Area of a rectangle = length \times breadth

Julia wants to make a decorative border on some of the tea towels Calculate the perimeter of a tea towel. You may use the formula:

Perimeter of a rectangle = 2(length + breadth)

To make the dish cloths and tea towels she uses the cutting layout as shown in the sketch

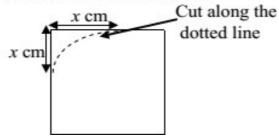
Cutting layout for dish cloths and tea towels using dotted lines:



Use the layout above to answer the questions that follow.

- 3.3.1 Determine the minimum length of material that Julia will need if she wants to make exactly 4 dish cloths and 4tea towels.
- 3.3.2 Determine the maximum number of dish cloths and tea towels she can make if she has a piece of material that is exactly 180 cm long. You need to make sure that no material is wasted.
- 3.3.3 Determine the maximum number of dish cloths and tea towels she can make if she has a piece of material that is exactly 180 cm long. You need to make sure that no material is wasted. The edges of the dish cloths are stitched, making the corners round as shown in the diagram

One corner of a dish cloth



To calculate the area of the finished dish cloth, she uses the following formula:

Area (in cm²) =
$$900 - x^2 (4 - \pi)$$

(x is the distance from the side of the square where she starts to make the corners round.) Calculate the Area of ONE finished dish cloth if x = 3 and using $\pi = 3$, 142.

3.4 Julia buys the material at R45, 00 per metre. She uses the table below to help her calculate the cost of thematerial required.

Length of material (in metres)	0	2	4	5	7	В	10
Cost (in rand)	0	90	180	Α	315	360	450

Use information above to answer the questions that follow.

3.4.1 Complete the following formula:

Cost of material = R 45,
$$00 \times \dots$$

- **3.4.2** Calculate the missing values **A** and **B**.
- **3.4.3** Draw a line graph that represents the relationship between the length and the cost of the material.

Solutions

3.2

3.1 Area of a rectangle (Tea towel) = length \times breadth

$$= 30 \text{cm} \times 45 \text{ cm}$$

= 1350 cm²

Perimeter of a rectangle = 2(length + breadth)

$$= 2 (30 \text{ cm} + 45 \text{ cm})$$

$$= 2 (75 cm)$$

$$= 150 cm$$

- 3.3.1 30 cm + 45 cm = 75 cm
- **3.3.2** 180 cm = 2×75 cm + 30 cm

She can make 8 tea towels and 12 dish cloths

- 3.3.3 Area (in cm²) = $900 (3)^2 (4 3,142)$ = 900 - 7,74= 892.26
- **3.4.1** Cost of the material = $R45,00 \times length$ of material (in meters)
- **3.4.2** A = R $45,00 \times 5$

For calculating B:

Cost of material =R 360

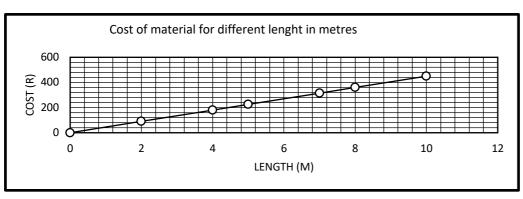
Length of material = B

According to the formula: Substitute what you have

i.e. R 360 = R 45,00 \times Length of the material (B)

Therefore B = $360 \div R \ 45,00$

= 8 meters



Worked example 4

Rachel sells hair products. One of the product that is in high demand is aqueous cream used for cleansing and moisturising, as shown in the picture alongside.

The aqueous cream is sold in 100 ml jars. The cylindrical jars are filled with cream to a height of 4, 5 ml.

Picture of cylindrical jar of aqueous cream



4.1 Calculate in cm the diameter of the jar.

You may use the formula:

Volume of a cylinder = π × (radius)² × height, where π = 3,142 NOTE:1 $m\ell$ = 1 cm^3

Solution

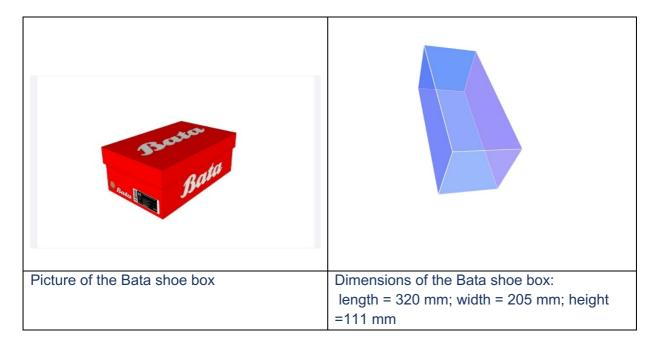
Volume of a cylinder =
$$\pi \times (\text{radius})^2 \times \text{height}$$

 $100 \ ml = 3,142 \times (\text{radius})^2 \times 4,5$
 $100 \ cm^3 = 14,139 \ (\text{radius})^2$
 $100 \ cm^3 \div 14,139 = 14,139 \ (\text{radius})^2 \div 14,139$
 $7,072635971 = (\text{radius})^2$
 $\sqrt{7,072635971} = \text{r}$
 $2,659442793 = \text{radius}$
Diameter= $2,659442793 \times 2$
 $= 5,32 \ cm$

Practice questions

Question 1

Mr Masigo is working as an intern at Bata shoe company in Durban. The company designs boxes and other containers for shoes. He is required to work on a design for a shoe box, as shown in the diagram



Note: The dimensions of the base are the same as the dimensions of the top (lid). Area = Length \times width

[source:www.boxesonline.co.za]

Use the above information to answer the question that follow.

Determine how much cardboard (the surface area) is needed to make one Bata shoe box in cm².

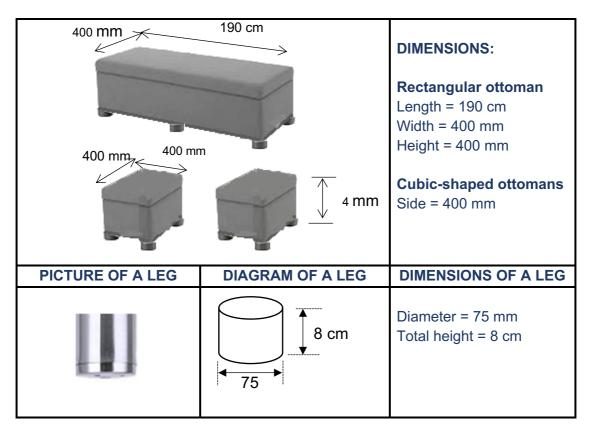
NB: The Shoe box has six faces.

The overlap is not taken into account when forming a box.

(5)

Question 2

Ten years ago, John bought a rectangular prism-shaped ottoman and two matching cubic-shaped ottomans¹. He wants to refurbish each of them by having the side surfaces (excluding the top and bottom) repainted. He will also employ an upholsterer² to re-cover the top of each ottoman and to attach cylindrical-shaped legs to the base of each ottoman. Each cubic-shaped ottoman will have 4 legs, while the rectangular prism-shaped ottoman will have 6 legs.



¹Ottoman: a piece of furniture like a large box with a soft top, used as a seat

Use information above to answer the question that follow

- **2.1** Determine the total number of legs for the ottomans John has to purchase (3)
- **2.2** Calculate the radius of the ottoman's leg.
- 2.3 Calculate, in centimetres, the total height (including the legs) of ONE cubic-shaped ottoman (2)
- **2.4** Calculate, in cm², the total surface area of the side surfaces of all three Ottomans that need to be painted. You may use the following formulae:

Area of a rectangle = length
$$\times$$
 width
Area of a square = side \times side (5)

(2)

²Upholsterer: someone whose job it is to cover furniture with material

2.5 John bought a one-litre tin of luxurious silk paint to paint the side surfaces. The paint has a spread rate of 9 m^2 per litre.



1-litre tin of pain[Source: www.farmcity.co.za].

Calculate, in millilitres, the amount of paint needed to paint ALL the ottomans with TWO coats of paint

(4)

2.6 The tin has an inner radius of 3.3 cm.

Calculate the height (in cm) of the paint in the tin, if 1 litre = 1 000 cm³.

You may use the following formula:

$$Height = \frac{Volume}{3,142 \times (radius)^2}$$
 (3)

Question 3

Dr Seroto the head of Maths, Science and Technology has to produce rectangular display boards when organising a science fair. The external dimensions of each board are 52 inches by 40 inches. The front surfaces of the boards must be spray – painted with one layer of non- reflective white paint.


1 $m\ell$ of the paint covers a surface area of 50 cm² 1 inch = 25 mm

Use information above to answer the questions

3.1 Determine, showing ALL calculations, whether 8 litres of the paint would be enough to spray paint 30 display boards. The following formula may be used:

(10)

3.2 Dr Seroto has a choice of two cylindrical containers (as shown below) for display purposes. A decorative label with a 1 cm overlap will be placed right around the container completely covering the curved surface only.



Verify, showing ALL calculations, whether cylinder B would require less material to make the decorative labels.

The following formula may be used:

Curved surface area of cylinder =
$$\pi$$
 × diameter × height, π = 3,142 (7)

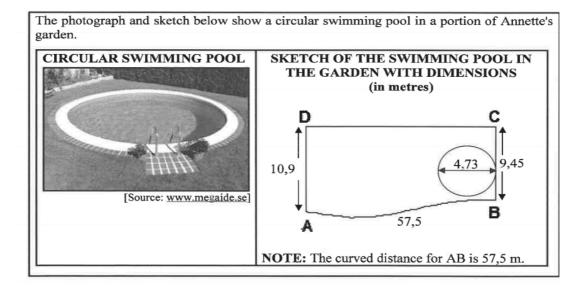
3.3 Dr Seroto travelled from his office directly to the school 45 km away. He travelled at an average speed of 100 km per hour and arrived at the school at 11:20.

Verify, showing ALL calculations, whether Dr Seroto left his office at exactly 10:50.

The following formula may be used:

Distance = average speed
$$\times$$
 time (5)

4.1



Use the above information to answer the questions that follow.

- **4.1.1** Give, in simplified form, the ratio of distance **AD** to distance **CB**. (2)
- **4.1.2** The perimeter of **ABCD** is 125, 92 m. Calculate the distance **CD** (2)
- **4.1.3** Write down the length of the radius of the pool. (2)
- **4.1.4** A fence will be erected along the curved side **AB** at a cost of R97, 56 per running metre. Calculate the total cost of erecting the fence
- 4.2 Anju uses a sedan vehicle to travel. The fuel consumption of her vehicle is 8, 4 litres per 80 km travelling at an average speed.

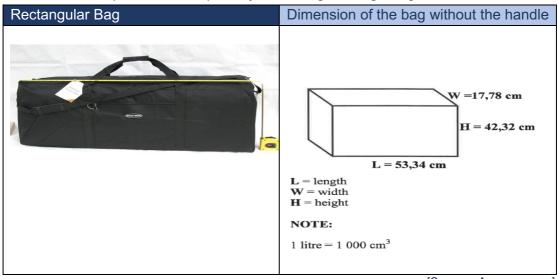
Use the above information to answer the questions that follow

- 4.2.1 Calculate (to the nearest km) the distance her vehicle can travel using 60 litres of petrol. (3)
- 4.2.2 Anju spends 1 hour 45 minutes on a particular day driving between two workstations that are 196 km apart. Determine the average speed of the vehicle.

You may use the following formula:

Average Speed = distance
$$\div$$
 time (3)

4.3 The dimensions (in centimetres) of Anju's rectangular bag are given below.



[Source : Amazon .com]

Use the above information to answer the questions that follow.

4.3.1 Calculate the volume (to the nearest litre) of ONE bag excluding the handle.

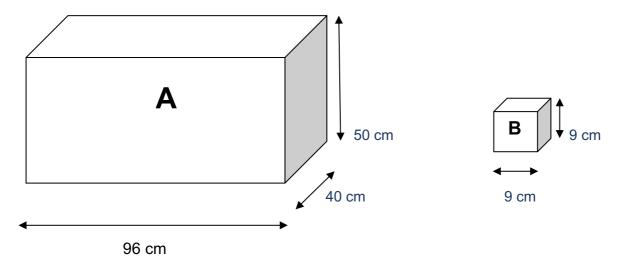
You may use the following formula:

Volume = length × width × height

(4)

QUESTION 5

Below is a drawing of a big cardboard box, **A**. Smaller boxes of chalk are packed into this cardboard box. The smaller box, **B**, are in the shape of a cube (all the sides are equal in length). The sketches are not drawn to scale.



Use information above to answer the questions that follow.

5.1	Calculate the area of the shaded rectangular side of the cardboard box A . Use the following formula	
	Area = length × breadth	(2)
5.2	Calculate the volume of cardboard box (B). Use the following formula	
	Volume = length × breadth × height	
5.3	Determine how many boxes of chalk (B) can be packed into the larger cardboard box (A).	(3) (5)
5.4	If one small chalk box (B) contains 100 pieces of chalk, determine how many pieces of chalk one big cardboard box (A) holds.	(2)

Question 6

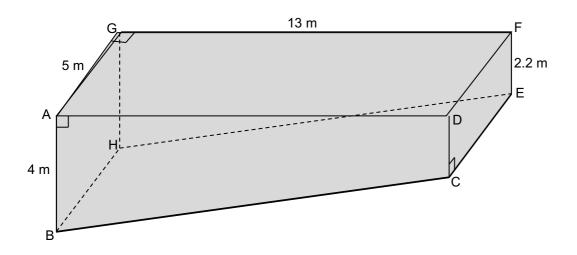
Paul is residing in Kimberley under Sol Plaatje municipality. He is planning to build himself a swimming-pools in such a manner that one part is deeper than the other part. A sketch drawing of a similar swimming- pool is given below.

The dimensions are clearly marked on the figure. ABHG, DCEF and BCEH are rectangles.



Picture of the swimming pool

Diagram of the swimming pool



Use information above to answer the questions that follow.

6.1 Calculate the area of ABCD

Area of ABCD = $\frac{1}{2}$ (AD)(AB + DC)

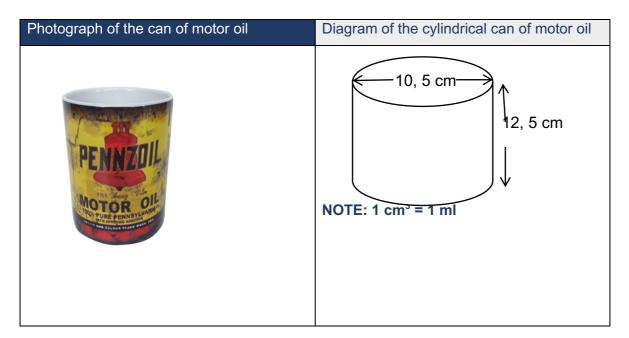
6.2 Name another side of the pool with the same shape and size as that of ABCD (2)

Calculate the area of the following sides of the pool. 6.3 Use the Formula: Area = length x breadth **6.3.1** ABHG (2) **6.3.2** CEFD (2) **6.4** All 4 side walls of the swimming-pool are to be tiled. The length and width of each tile is 1600 mm and 1200 mm respectively. **6.4.1** Calculate the total area (m) of all 4 side walls of the swimming-pool (3) **6.4.2** Calculate the area of on one tile in square metres (m²). (4) **6.4.3** Calculate the number of tiles Paul will need to finish the tiling of the 4 side walls? (Ignore the waste in cutting.) (2) **6.4.4** CTM sells tiles in boxes of 24. How many boxes of tiles Paul has to buy? Give your answer to nearest whole number. (3) **6.4.5** A box of tiles cost R159, 90/m². What is the total cost of the tiles for the above job? (2) **6.5** The swimming-pool is to be filled with water. The formula to determine the volume is: Volume = Area of ABCD x AG Calculate the capacity (volume) of the swimming-pool **6.5.1** In cubic metres (m³) (2) **6.5.2** In kilolitres ($k\ell$) (Hint :1 $m^3 = 1 k\ell$) (2) **6.6** The Sol Plaatje municipality charges R6, 65 per kilolitre (*kl*). Calculate the cost of water needed to fill the pool. (2) **6.7** What is the depth at the centre of the pool? (2) You may use the following formula:

Depth = $\frac{1}{2}$ (AB + DC)

Question 7

Kwazi bought a 750 ml can of motor oil. He is aware that the can of oil is not filled to its fullest capacity. Below is a photograph of the can of motor oil and a diagram showing the external dimensions of the cylindrical can.



Calculate:

7.1.1 The actual capacity (volume) of the can You may use the following formula:

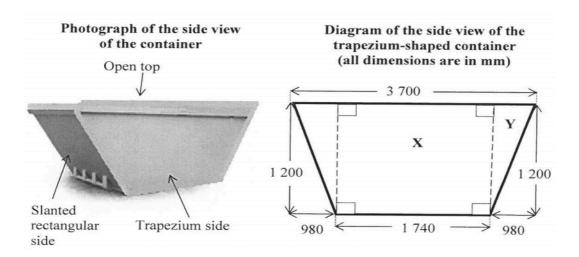
Volume of a cylinder =
$$\pi \times (\text{radius})^2 \times \text{height}$$
, where $\pi = 3,142$ (4)

- **7.1.2** The volume of the empty space in the can when it is filled with 750 ml of motor oil. (2)
- **7.1.3** The height of the motor oil in the can You may use the following formula:

Height of motor oil in can =
$$\frac{\text{volume of motor oil}}{\pi \times (radius)^2}$$
 where π = 3,142 (3)

7.2 Mr Koba owns a refuse removal company that removes refuse from building sites. His refuse containers are rusted and Mr Koba wants to repaint the exterior sides of the containers. Each container is an open – top right prism with two sides that are trapezium- shaped and two slanted sides that are rectangular.

The photograph below is of one of his refuse containers that he delivers to building sites. The dimensions of a container are shown on the diagram below.



Use the above diagram to answer the following questions

7.2.1 Calculate the area (in mm²) of the triangular part marked Y on the diagram. You may use the following formula:

Area of a triangle =
$$\frac{1}{2} \times base \times height$$
 (2)

7.2.2 Use the formula below to calculate the total exterior area (in m²) of the trapezium side of the container if the area of the rectangular part X is equal to 2 088 000 mm².

You may use the following formula:

Area of trapezium side of the container = $2 \times (area of Y) + (area of part X)$ NOTE: $1 \text{ m}^2 = 1 000 000 \text{ mm}^2$

7.2.3 The total exterior surface area of the container, excluding the top and the bottom base, is 11,676 m².

Hence, calculate the area of ONE of the slanted rectangular sides of the container if they are identical in size.

21370 516 35

(5)

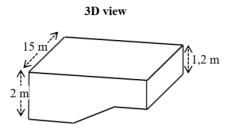
(3)

- 7.3 To paint the exterior sides of the container it must first be rustproofed with a coat of Optirustbusta. It is then painted with Optimetalcoat. The technical consultant recommends that two layers of Optimetalcoat must be applied. Mr Koba has 25 identical containers, each having an exterior area of 11,676 m² that need to be repainted as described above. Optimetalcoat is sold in 5 litre tins. One tin of Optimentalcoat will cover 25 m².
 - **7.3.1** Calculate the total area of all the containers that will be coated with Optirustbusta. (2)
 - **7.3.2** Determine the total number of coats of Optimetalcoat that will be needed for all the containers. (2)
 - 7.3.3 Mr Koba estimates that he needs to paint a total area of 585 m². Calculate the minimum number of tins of Optimetalcoat that he will need to order, based on his estimation.(3)


Question 8

8.1 Simone uses the local swimming pool to give swimming lessons. The rectangular pool has a shallow section, **C**, a deep end, **A**, and a sloping section, **B** as shown in the various views below.

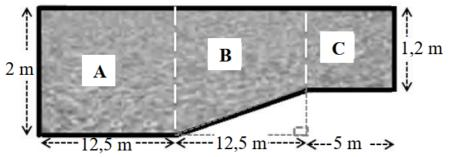
Picture of the swimming pool



Top view of the swimming pool



Below ground-level side view of the swimming pool



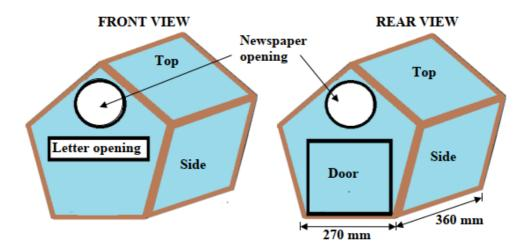
The capacity of section of B of the swimming pool is 300 m³. You may use the following formula:

Volume of a rectangular prism = length × width × height NOTE:

- 1 gallon = 3,785 litres
- 1 m³ = 1 000 litres
- **8.1.1** Show, with calculations, that the maximum capacity of the swimming pool is 765 m³. (5)
- **8.1.2** Calculate the volume of water (in gallons) required to fill the swimming. Calculate the volume of water (in gallons) required to fill the swimming pool to 94% of its capacity. (4)
- **8.1.3** The pool must be topped up with 135 000 ℓ of water due to water loss. The pool is filled with water at a constant rate of 2 350 litres per hour. Simone says it will take (5) exactly $2\frac{1}{2}$ days to top up the pool. Verify, showing ALL calculations, if her statement is valid.

Question 9

9.1 Koos lives in Pelican Road in Port Elizabeth. He is making a pentagonal post box for a house as shown in the diagrams below:



The front and rear ends of the post box are regular pentagons with side lengths equal 270mm. The bottom, the top and sides of the post box are rectangles with a length 360mm and a breadth of 270mm.

[source: Free state June Paper 2 June 2021]

Use the information above to answer the questions that follow:

- **9.1.1** Calculate the perimeter of ONE of the pentagonal ends of the post box. (2)
- **9.1.2** Calculate the total surface area (in m²) of the post box (excluding the openings for the newspaper and letter), if the following are given:

SHAPE	AREA
Pentagon	0,13m ²
Letter opening	0,017m ²
Newspaper opening	0,013m ²

The following formulae may be used:

Area of a rectangle = length × breadth

Total surface area of post box = 5 × areas of rectangles (side)

+ area of front + area

of back (5)



9.1.3 A newspaper folded into a cylindrical shape has a diameter of 12 cm. The area of the newspaper opening of the post box is 0,013 m². Show, with calculation, whether the folded newspaper will fit in the newspaper opening of the post box.

The following formula may be used:

Area of a circle =
$$\pi \times \text{radius}^2$$
 and $\pi = 3,142$. (5)

3.2 SOLUTIONS TO PRACTICE QUESTIONS

3.2.1 Conversion

Quest	Solution	Explanation	Г
1.1	2 cups = 120 g × 2 ✓ ✓ MA	2MA multiplying by 2	L2
	= 240 g		
	$\frac{1}{2}$ kg = 500 g \checkmark A	1A simplification	
	John bough more than enough flour ✓A	1A conclusion	
		(4)	
1.2	9	(·)	L2
	$^{\circ}F = (\frac{9}{5} \times 350) + 32 \checkmark SF$	1 SF substituting	
	= 662 °F√A	4 A	
		1 A simplification	
4.0	T' 0.40 + 0.00 (AAA	(2)	1.0
1.3	Time = $8:43 + 0:30 \checkmark MA$	1MA adding	L2
	= 9:13√A	1A simplification	
		(2)	

Quest	Solution	Explanation	L
2.1	1 kg = 1 000 g ? = 155 g		L1
	Quantity in kg = 155 ÷ 1000 ✓ MA	1MA dividing by 1 000	
	= 0,155 kg ✓A	1A amount in kg	
	OR	OR	
	155 g = 155 g × 0,001 kg ✓ MA = 0.155 kg ✓ A	1MA dividing by 1 000	
	OR	1A amount in kg	
	155 g = 155 ÷ 1000√MA		
	= 0,155 kg√A	OR	
		1MA multiply by 0,001	
		1A amount in kg	
		(2)	
2.2	Profit = R14,30 – R12,99 ✓ RT ✓ M	1RT correct values	L1
	= R1,31√CA	1M subtracting values	
		1CA simplification (3)	1.4
2.3	Number of packet:	41444	L1
	= 5 kg ×(1000 ÷ 125 g) ✓MA✓M	1MA multiply by 1 000	
	= 5× 8	1M dividing by 125g	
	=40 packets ✓ CA	1CA simplification OR	
	OR	1MA multiply by 1 000	
	5 ×1000 = 5000 g ÷125)√MA√M	1M dividing by 125g	
	= 40 packets ✓CA	1CA simplification. (3)	
		10/1 diripinioanori. (3)	
2.4	Selling price = R192,49 ÷ 8√MA	1MA dividing correct value by 8	L1
	= R24,06√CA	1CA simplification	
		(2)	
1			

Quest	Solutions	Explanation	L
3.2	Material needed = 3m + 4,5 m + 5 m ✓ M	1M addition	L1
	= 12,5 m ✓A	1 A answer	
		(2)	
3.2	The cost for the 3 dresses= Length of material ×price		L1
	= 12,5× R120,50√M		
	= R 1506,25√CA		
		(2)	
2.2	The length of exchanishers the set of energelia Q () ()	(2)	1.0
3.3	The length of embroidery = Length of one roll × 3 ✓ MA	1M multiplication 1C conversion	L2
	= 4m × 3	1A answer	
	= 12m × 100√C	(3)	
	= 1200 cm√A	(3)	
3.4	Total amount = No. of dresses \times 3 cotton rolls \times price	4.00	L2
	= 3 × 3 × R 15,25 ✓ MA	1 MA	
	= R 137,25 ✓ A	1A answer	
		(2)	
3.5	Total cost for 10 yrs. old dress	(2)	L2
3.3	= (Length of material × price) + (3 rolls of cotton		LZ
	×price)		
	$= (5 \times R \ 120,50) + (3 \times R \ 15,25) \checkmark SF$	1SF substitution	
	=R 602,25 + R 45,75 ✓ M	1M adding	
	= R 648, 25√A	1A answer	
	11010, 20 11	(3)	
1		` ′	

Quest	Solution	Explanation	L
4.1.1	Distance cycled in Vineyard Race		L2
	= 70 ÷ 0,6214√ MA	1MA conversion	
	=112,65 km ✓A	1A simplification	
		(0)	
4.4.0		(2)	
4.1.2	Distance cycled in Ocean to Ocean Race		L2
	= 130 000 yards \times 0,9144	4840	
	= 118 872 m ✓MA	1MA conversion m	
	= 118 872 ÷ 1 000	1NA circulification	
	= 118,87 km ✓A	1M simplification	
1.1.0	D: /	(2)	1.0
4.1.3	Distance cycled in Karoo Fun Race: 888 500 feet	4444 11 1 1 0 0000	L2
	= 888 500 ÷ 3,2808√MA	1MA division 3,2808	
	= 270 818,09 m ✓ A	1A 270 818,09 m	
	= 270 818 ÷ 1000	1C Cimplification	
	= 270,82 km ✓ C	1C Simplification	
4.4.4	D: 1	(3)	1.0
4.1.4	Distance cycled Charity Fun Sprint: 5 832 154		L2
	inches	4840	
	= 5 832 154 × 2,54 ✓ MA	1MA conversion cm	
	= 14 813 671,16 cm ✓A	1A simplification	
	= 14 813 671,16 ÷ 100 000 ✓ M	1M diving by 100 000	
4.4.5	= 148,14 km	(3)	1.0
4.1.5	Total distance covered	4NAA addition	L2
	= 112,65 + 118,87 + 270,82 + 148,14 ✓MA	1MA addition	
	= 650,43 km ✓ A	1A simplification	
	Therefore, Jappie will be able to win the club	10 evaluation	
	cycling cup ✓O	10 explanation	
		(3)	

Calculating Perimeter, Area and Volume

Quest	Solution	Explanation	L
1.	$I = 320 \div 10 = 32 \text{ cm}$		
	$w = 205 \div 10 = 20,5 \text{ cm} \checkmark C$	2C converting to cm	
	$h = 111 \div 10 = 11,1 \text{ cm}$		
	$2 \times (I \times W) + 2 \times (W \times h) + 2(I \times h)$ $=2 \times (32 \times 20,5) + 2 \times (20,5 \times 11,1) + 2$ $\times (32 \times 11,1) = 1312 + 455,1 + 710,4$ $= 2477,5 \text{ cm}^2 \checkmark A$	2MA calculating surface area 1A simplification (5)	

Quest	Solution	Explanation	L
2.1	Legs of ottomans 2 cubic ottomans × 4 legs = 8 legs/pote ✓A 1 retangular ottoman × 6 legs = 6 legs	1A number of legs	L1
	= 8 + 6 ✓ MA = 14 legs ✓ CA	1MA adding 6 legs 1CA total number of legs (3)	
2.2	Radius = $\frac{75 \text{ mm}}{2}$ \checkmark MA = 37,5 mm \checkmark A	1MA concept of radius 1A simplification (2)	L1
2.3	Total height (400 ÷ 10) + 8√C = 40 + 8 √M = 48 cm	1C converting to cm 1MA finding the height (2)	L1

2.4	8 square sides × (40 × 40) = 12 800 cm²√A 2 rectangular side × (40 × 190) = 15 200 cm² √A 2 square × (40 × 40) = 3 200 cm² √A Total area to be painted = 12 800 cm² + 15 200 cm² + 3 200 cm² √M = 31 200 cm² √MA	1A simplification 1A simplification 1A simplification 1M adding all values 1MA finding total area (5)	L2
2.5	$31\ 200 \div 10\ 000 = 3.1\ m^2\ \checkmark M$ $3.1 \times 2 = 6.2\ m^2\ \checkmark M$ $6.2\ m^2 \div 9 = 0.69\ \checkmark M$ $= 690\ \text{millilitres}\ \checkmark A$	1C converting from cm ² to m ² 1M area for 2 coats 1M divide by spread rate 1A answer in millilitres (4)	L2
2.6	Height = $\frac{\text{Volume}}{\pi \times (\text{radius})^2}$ = $\frac{1000 \text{ cm}^3 \checkmark \text{C}}{3,142 \times (3,3)^2} \checkmark \text{SF}$ = 29,22576848 cm \checkmark CA	1C conversion from ml to cm ³ 1SF substitution 1CA simplification (3)	L2

Quest	Solutions	Explanation L
3.1	Area of display	4
	= length × width	
	= 52 inches × 40 inches ✓ SF	1SF substituting correctvalues
	= 52 × 25 mm ÷ 10 × 40 × 25 mm ÷ 10 ✓ C	1C converting inches to mm 1C converting mm to cm
	= 130 cm × 100 cm = 13 000 cm ² ✓ CA	1CA area of one display
	Total area of 30 displays =13 000 cm ² × 30 ✓ M	1M multiplying by 30
	= 390 000 cm²√CA	1CA calculating total area
	Amount of whiteboard paint needed	1M working with ratio
	= 390 000 cm ² ÷ 50 cm ² ✓ M ✓ CA	1CA calculating paint used
	= 7 800 ml ÷ 1 000 = 7,8 litres ✓ C	1C converting to liters
	Therefore 8 ℓ will be enough. ✓O OR 8 liters of paint can cover	10 conclusion OR
	8 ℓ × 1 000 ✓ C	
	= 8 000 m ℓ × 50 ✓ M = 400 000 cm ² ✓ CA	1C converting to m ² 1M multiplying by 50 1CA area
	Area of display = length × width	1SF substitution
	= 52 inches × 40 inches ✓ SF	1C conversion to mm
	= 52 × 25 mm ÷ 10 × 40 × 25 mm ÷ 10 ✓ C	1C conversion to cm
	= 130 cm × 100 cm ✓C	1CA one display board area
	= 13 000 cm ² ✓	
	Total area of 30 displays = 13 000 cm ² × 30 ✓ M	1M multiplying by 30
	= 390 000 cm² ✓CA	1CA total area
	8 ℓ is enough. ✓	10 conclusion (10)

3.2	Total Surface Area of cylinder A		4
	$= \pi \times \text{diameter} \times \text{height}$		
	= 3,142 × 30 × 30 ✓ SF	1SF correct values 1CA	
	$= 2.827,80 \text{ cm}^2 \checkmark \text{CA}$	calculating area	
	,	Calculating area	
	Total Surface Area of decorative sticker for		
	cylinder A		
	$= 2 827,80 \text{ cm}^2 + (1 \times 30) \text{ cm}^2 \checkmark \text{ M}$	1M adding area of overlap	
	$= 2.857,80 \text{ cm}^2 \checkmark \text{CA}$	1CA calculating area of sticker	
	Total Surface Area of cylinder B		
	= π × diameter × height		
	$= 3,142 \times 40 \times 20$		
	= 2 513,60 cm ² ✓ CA	1CA area of cylinder B	
	Total Surface Area of decorative sticker for		
	cylinder B		
	$= 2513,60 \text{ cm}^2 + (1 \times 20) \text{ cm}^2$	404	
	$= 2533,60 \text{ cm}^2 \checkmark \text{CA}$	1CA area of sticker B	
	Correct, B will require less ✓ 0	10 conclusion	
	Correct, b will require less + 0		
	OR		
	Total Surface Area of sticker for cylinder A	OR	
	= [(π × diameter) + 1] × height ✓ M	1M formula	
	✓ M	1M for adding 1 to	
	= [(3,142 × 30) + 1] × 30 ✓ SF	circumference	
	= 2 857,8 cm ² ✓ CA	1SF substitution	
		1CA calculating area	
	Total Surface Area of sticker for cylinder B		
	= $[(\pi \times diameter) + 1] \times height$		
	= [(3,142 × 40) + 1] × 20 ✓ SF	1SF correct values	
	= 2 533,6 cm ² ✓ CA	1CA calculating area	
		TOA Calculating area	
	Correct, B will require less ✓ 0	10 conclusion (7)	

3.3	Distance = average speed × time		4
	45 km = 100 km× time ✓SF	1SF substitution	
	Time = 0,45 hours ✓ A	1A time in hours	
	= 27 minutes ✓A	1Atime in minutes	
	Dr Seroto left home at 27 minutes before 11:20	1CA simplification	
	= 10:53 ✓CA	10 conclusion	
	He did NOT leave at 10:50 ✓ 0	OR	
	OR	1A time in hours	
	Time diff. = $11:20 - 10:50 = 30 \text{ min} = 0.5 \text{ hours}$ $\checkmark \text{A}$	1SFsubstitution1CA distance	
	Distance =100 km/h × 0,5 h ✓SF ✓CA = 50 km more than 45 km ✓ 0	10 comparing 10 conclusion	
	Dr Seroto did NOT leave at 10:50 but a bit later ✓ O	(5)	

Question 4

Quest Solutions 4.1.1 AD: CB = 10,9 : 9,45 ✓ M = 218 : 189 ✓ CA 4.1.2 CD = 125,92m - (57,5 + 10,9 + 9,45) ✓	Explanation 1M ratio form 1CA (2) MA 1MA subtracting all lengths	L1
= 218 : 189	1CA (2)	
4.1.2 CD = $125,92m - (57,5 + 10,9 + 9,45)$ \checkmark	(2)	
	MA 1MA subtracting all lengths	
		L1
= 48,07m ✓CA	1CA length	
	(2)	
4.1.3 Radius = 4,73 m ÷ 2 ✓ M	1M dividing by 2	L1
= 2,365 m ✓A	1A simplification	
	(2)	
4.1.4 Total Cost = R 97,56/m × 57,5 m ✓ MA	1MA multiply cost by correct	L1
= R 5 609,70 ✓CA	distance	
	1CA simplification	
	(2)	
	, ,	
4.2.1 Distance = 60 litres ÷ 8,4 litres × 80 km	1MA multiply by 80	L2
√√MA	1MA divide by 8,4	
= 571,43		
= 571 km ✓ R	1R distance	
	(3)	

4.2.2	Average speed = 196 ÷ 01h45 ✓SF	1SF to hours	L2
	= 196 ÷ 1,75 ✓C	1C correct values	
	= 112 km ✓CA	1CA Average speed	
		(3)	
4.3.1	Volume = $53,34 \text{ cm} \times 17,78 \text{ cm} \times 42,32 \text{ cm}$	1SF correct substitution	L3
	✓SF		
	= 40 135,66 cm³ ✓CA	1CA volume	
	= 40 135,66 litres ÷ 1000√ MA	1MA dividing by 1 000	
	= 40 litres ✓ R	1R volume in litres	
		(4)	
			[18]

Quest	Solution	Explanation	L
5.1	Area = 50 cm × 40 cm ✓ SF	1SF substitution	L2
	$= 2 000 \text{ cm}^2 / \text{CA}$	1CA area	
		(2)	
5.2	Volume B = 9 cm × 9 cm × 9 cm ✓ SF	1SF substitution	L2
	$= 729 \checkmark \text{ cm}^3 \checkmark \text{CA}$	1CA volume of B	
		1A unit (3)	
5.3	Length = 96 cm ÷ 9 cm = 10 ✓A	1A length	
	Width = 40 cm ÷ 9 cm = 4 ✓A	1A width	L3
	Height = 50 cm ÷ 9 cm = 5 ✓A	1A height	
	Nr of chalk boxes = 10 × 4 × 5 ✓M	1M	
	= 200 chalk boxes ✓CA	1CA number of boxes	
		(5)	
5.4	Pieces of chalk: 100 × 200 ✓M	1M multiplying	L1
	= 20 000 pieces of chalk ✓CA	1CA number of pieces	
		(2)	

Quest	Solution	Explanation		L
6.1	½ (13 m)(4 m + 2,2 m) ✓ ✓SF	1SF for 13 m		L2
		1SF for 4 m and 2,2 m		
	= 6,5 m x 6,2 m ✓S	1S simplification		
	$= 40,3 \text{ m}^2 \checkmark \text{A}$	1A answer		
			(4)	
6.2	GHEF ✓✓	2A answer		L1
			(2)	
6.3.1	Area of ABHG = 4 m x 5 m √SF	1SF substitution		L2
	= 20 m ² ✓CA	1CA simplification		
			(2)	
6.3.2	Area of CEFD = 5m x 2.2m ✓SF	1SF substitution		L2
	= 11 m ² ✓CA	1CA simplification		
			(2)	
6.4.1	$(40,3 \text{ m}^2 \text{ x 2}) + 20 \text{ m}^2 + 11 \text{ m}^2 \checkmark \text{MA} \checkmark \text{MA}$	1MA multiply by 2		L2
	$= 111,6 \text{ m}^2 \checkmark \text{CA}$	1MA adding		
		1CA: simplification		
	OR	OR		
	$(40,3 \text{ m}^2 + 40,3 \text{ m}^2) + 20 \text{ m}^2 + 11 \text{ m}^2 \checkmark \checkmark \text{MA}$	2MA adding 40,3m ²		
	= 111,6 m ² ✓CA			
		1CA: simplification (3)	
6.4.2	L = 1 600 ÷ 1000 = 1,6 m√R	1R converting length to m		L2
	W = 1 200 ÷ 1000 = 1,2 m ✓R	1R Converting w to m		
	Area = 1,6 X 1,2			
	= 1,92 m ² ✓ CA	1CA simplification		
			(3)	
6.4.3	111,6 m ² ÷ 1,92 m ² ✓ MA	1MA: dividing by 1,92		
	= 59 tiles ✓CA	1CA simplification		
			(2)	
6.4.4	59 ÷ 24 ✓MA	1MA dividing by 24		
	= 2,45 boxes ✓A	1A answer		
	≈ 3 boxes ✓R	1R rounding		
6.4.5	Cost = 3 × R159,90 ✓ MA	1MA multiplying		L1
	= R479,70 ✓A	1A simplification		
			(2)	
6.5.1	Volume = 40,3 × 5 ✓MA	1MA multiplying		L1
	= 201,5 m ³ ✓ A		(2)	
6.5.2	1 m ³ = 1 kl	2A answer		L1
	= 201,5 kl✓√A		(2)	
6.6	Cost= R6,65 × 201,5 ✓ MA	1MA multiplying		
	= R 1 339,98√A		(2)	
6.7	½ (4 m + 2,2 m) √MA	1MA adding		L1
	= ½ (6,2)			
	= 3,1 m ✓A	1A simplification	(2)	

Quest	Solutions	Explanati	on	L
7.1.1	Radius =10,5 cm ÷ 2 = 5,25 cm ✓ M✓ SF	1M radius		
	Volume of cylinder = $3,142 \times 5,25^2 \times 12,5 \text{ cm}^3$	1SF substitution		L2
	$= 1082,517 \text{ cm}^3$			
	= 1082,5 cm ³ √ CA	1CA volume	(3)	
7.1.2	Volume of empty space = $1082,5 - 750 \text{ cm}^3 \checkmark \text{ A}$	1M subtracting 750		L3
	= 332,5 cm 3 ✓ CA	1CA volume		
			(2)	
7.1.3	Height of motor oil in can = $\frac{750 cm^3}{3{,}142 \times (5{,}25 cm)^2} \checkmark$	1SF substitution		
				L2
	SF	1A simplification		
	$= \frac{750 cm^3}{86,601375} \checkmark A$	1CA height		
	= 8,7 cm ✓ CA		(3)	
7.2.1	Area of a triangle = $\frac{1}{2}$ × 980 mm ×	1SF substitution		
	1 200 <i>mm</i> ✓ SF			L2
	= 588 000 mm ² ✓ CA	1CA area of triangle		
		- contained on anomy	(2)	
7.2.2	Area of trapezium side ✓ SF	1SF substitution		L2
	$= (2 \times 588\ 000) + 2\ 088\ 000\ \text{mm}^2 \checkmark \text{S}$	1S simplification		
	$= 1 176 000 + 2 088 000 \text{ mm}^2 \checkmark \text{ A}$	1A area		
	= 3 264 000 mm ² ✓ C	1C conversion		
	Total area in $m^2 = 3 264 000 \div 1 000 000$			
	= 3 ,264 ✓ CA	1CA total area		
	44.55. 0.00.4		(5)	
7.2.3	Area of slanted side = $\frac{11,676-2 \times 3,264}{2}$ m ² \checkmark	1M subtraction		L3
	M✓	1M division by 2		
	= 2,574 m ² ✓ CA	1CA area	(2)	
7.3.1	Total area = 11,676 × 25 m² ✓ M	1M multiply by 25	(3)	
	$= 291,9 \text{ m}^2 \checkmark \text{CA}$	1CA total area	(2)	L1
7.3.2	Total number of coats = 25 × 2 ✓ M	1M multiply by 2		L1
	= 50 ✓ A	1A answer	(2)	
7.3.3	Minimum number of tins = 585 ÷ 25 tins ✓ M	1M division by 25		L1
	= 23,352 tins ✓ CA	1CA simplification		
	= 24 tins ✓ R	1R rounding up	(3)	

Quest	Solution	Explanation	L
8.1.1	Capacity of section C = 5m × 1,2m × 15m ✓ SF	1 SF correct values	М
	= 90 m³ √CA	1 CA capacity section C	L3
	Capacity of section A = 2m × 12,5m × 15m ✓ SF	1 SF correct values	
	= 375 m ³ ✓CA	1 CA capacity section A	
	Maximum Capacity = 90 m³ + 375 m³ + 300m³ = 765 m³ ✓MA	1 MA adding capacities in m ³	
		OR	
	OR	1 SF Correct values for A	
	Maximum Capacity = Capacity of (A +B +C) ✓SF		
	$= 2m \times 12,5m \times 15m + 90 \text{ m}^3$		
	+	1 SF correct values for C	
	√SF		
	5m × 1 2m × 15m	1 CA capacity section A	
	\checkmark CA \checkmark CA = 375m ³ + 300m ³ + 90m ³	1 CA capacity section C	
	- 373HI + 300HI + 90HI	1 MA adding capacities in m ³	
	= 765 m³√MA	This tadding dapastiles in the	
		OR	
	OR	1 SF volume	
		1 CA volume section A	
	Volume = 30m × 15m × 2m ✓SF		
	= 900 m³ ✓CA	1 SF volume beneath B	
	√SF	1 CA volume beneath B	
	Volume of beneath B = $\frac{1}{2}$ × 1 2,5m × 15m × 0,8m = 75 m ³ \checkmark CA		
	Volume of beneath C = $5m \times 15m \times 0.8m$ = 60 m^3		
	= 60 m ³	1 MA subtracting volume in m ³	
	Maximum Capacity = 900 m ³ - 75 m ³ - 60 m ³	(5)	
	= 765 m ³ ✓MA		
8.1.2	✓M	4M coloulation 0/	M
	Volume of water = 94% × 765 m³ = 719,1 m³ = 719 100 litres ✓ C	1M calculating % 1C convert to litres	L3
	$= \frac{719100}{3785} \text{ gallons } \checkmark \text{C}$	1C convert to gal.	
	3,785 gallons ✓ CA		
	100 000,10 gallotts 7 Ort	1CA simplification (4)	
		(4)	

8.1.3	In 1 hour 2 350 litres of water will flow.	1MA using flow rate	M
	In 1 day: 24 350 litres ✓ MA		L3
	= 56 400 litres ✓ CA	1CA water in 1 day	
	✓M		
	In days amount of water flowing= $2\frac{1}{2}$ x 56 400 litres	M multiplying	
	= 141 000 litres ✓CA	1CA simplification	
	Statement is NOT VALID ✓O	1 O conclusion	
	OR	OR	
	✓MA	4546 6 11 11 11	
	Time to fill swimming pool = $\frac{135000 litres}{2350 litres/h}$	1MA finding time taken	
	=57,440 hours ✓ CA	404 (
	57,4468 hrs = 2 days and 9 h 27 min√M	1CA time	
	Two and a half days = 2 days 12 hours ✓ C	1M splitting calc. hrs	
	The and a name days of a days 12 hours of	C converting two and a half days O conclusion	
	Statement is NOT VALID ✓O	1 O conclusion	
		(5)	
		(3)	
Quest	Solution	Explanation	L
9.1.1	Perimeter = 5 × 270 mm ✓MA	1M/A multiplying side by 5 only	M
		1A simplification	L2
	= 1 350 mm ✓A		
		OR	
	OR		
	✓MA	1MA adding 5 sides	
	Perimeter = (270 + 270 + 270 + 270 + 270) mm	1A simplification	
	= 1 350 mm ✓A		
		(2)	

9.1.2	Area of rectangle = length × breadth		М
3.1.2	= 360 mm × 270 mm ✓SF	1SF substituting into area formula	L3
		_	LJ
	-,	1C converting	
	$= 0.0972 \text{ m}^2$		
	Surface area of front pentagon (in m ²) = 0,13 – 0,017		
	- 0,013	1M subtracting the openings	
	$= 0.1 \text{ m}^2 \checkmark \text{M}$		
	Surface area of rear pentagon (in m^2) = 0,13 – 0,013		
	$= 0,117 \text{ m}^2$	1M five rectangles	
	✓M	1CA simplification	
	Total surface area (in m^2) = 5 × 0,0972 + 0,1 + 0,117	using all faces	
	= 0,703 m ² ✓CA		
	0,700 Hi - 0/1	OR	
		OK .	
	OR		
	Total surface area = 2×pentagons + 5× rectangles –		
	(letter opening + 2 × newspaper openings)	1M five rectangles	
	√M SF	1SF substituting area	
	$= 2 \times 0.13 \text{ m}^2 + 5 \times 360 \text{ mm} \times 270 \text{ mm} - (0.017 \text{ m}^2)$	1M subtracting the openings	
	+	1C converting	
	2 × 0,013 m ²) ✓ C	1CA simplification using all the faces	
	$= 0.26 \text{ m}^2 + 5 \times 0.36 \text{ m} \times 0.27 \text{ m} - 0.043 \text{ m}^2$	(5)	
	$= 0.26 \text{ m}^2 + 0.486 \text{ m}^2 - 0.043 \text{ m}^2$	(5)	
	= 0,703 m ² ✓CA		
9.1.3	Area of a newspaper opening = $\pi \times r^2$		M
0.1.0	$0.013 \text{ m}^2 = 3.14 \times r^2 \checkmark \text{SF}$	1SF substitution	L4
	$0.00414 \text{ m}^2 = r^2$	101 Substitution	LT
	$41,401 \text{ cm}^2 = r^2 \checkmark \text{C}$	1C conversion	
	•	1C conversion	
	r≈ 6,434 cm ✓CA	1CA value of r	
	The radius of the newspaper is 6 cm ✓A	1A radius of newspaper	
	∴ The newspaper will fit . ✓CA	1CA conclusion	
	OR	OR	
	12		
			
	Newspaper radius (in cm) = $2 = 6$ \checkmark A Area of a circle = $\pi \times r^2$	1A radius	
	= 3,14 ×(6 cm) ² √SF	1SF substitution	
	$= 3,14 \times (0,06 \text{ m})^2 \checkmark \text{C}$		
	≈ 0,0113 m ² ✓CA	1C converting	
	∴ The newspaper will fit. ✓CA	1CA simplification	
	··· The newspaper will no. • OA	1CA conclusion	
		(5)	
		(0)	

4. EXAMINATION GUIDANCE

	PAPER 2		
	Maps, plans and other representation of the physical world 40% ((±5)		
	Measurement 55% (±5)		
Weighting of	Probability 5%		
topics	Including ±5% (Income, Expenditure, Profit/loss, Income-and-Expenditure		
	statements and Budgets, Cost price and Selling price) where there is direct		
	link to Measurement and Maps and Plans.		
	Question 1:30 marks ± 5 marks		
	Level 1 questions from Measurement and Maps, plans		
	Question 2		
	'Maps and plans		
Structure and	Question 3		
scope of	Measurement		
content	Question 4		
and/or skills	Integrated context on 'Measurement and Maps and plans		
	Including (Income, Expenditure, Profit/loss, Income-and-Expenditure		
	statements and Budgets, Cost price and Selling price) where there is direct		
	link to Measurement and Maps and Plans.		
	Question 5		
	Measurement, maps and plans or integration		
	Data handling will be examined in the context of one or more of the other		
	questions.		
	Each question can contain more than one context.		
NOTE : The paper may have 4 or 5 questions			

WEIGHTING

Topics		%	150 mark paper
Measurement		55 %	83**
Maps & plans	R 2	40%	60**
Probability	PE	5%	7
Finance**	PAPE	±5%	8-15**
TOTAL	_	100%	150 marks

**NOTE:

• Section in Finance: (Income, Expenditure, Profit/loss, Income-and-Expenditure statements and Budgets, Cost price and selling price) can be included in Paper 2 where there is direct link to Measurement and Maps and Plans.

Time and mark allocation

Paper 2

Duration	Marks
3 hours	150 Marks

Time management for Examination preparation:

If you have 100 hours to prepare for the examination, the following can be used as a guide on how to use your hours:

Application Topics	Number of hours
Measurement	55
Maps, Plans and Other	40
Probability	5

Order of the questions in the question paper

Each paper may have 4 or 5 questions.

Paper 2:

QUESTION 1 (30 marks ± 5 marks ONLY taxonomy Level 1.) Short context – mixed questions (Maps and Plans and Measurement.)

QUESTION 2 – Maps and Plans

QUESTION 3 - Measurement

QUESTION 4 – Maps and Plans and Measurement

QUESTION 5 – Maps and Plans, Measurement or integrated

Probability will be integrated in all five questions, where it is appropriate

Question 4 and 5 may include financial calculations as pertains to problem solving in Maps and Plans and Measurement.

GUIDANCE

Set a goal (marks you would like to see on your Matric Certificate) at the beginning of the term If for example your aim is to achieve 60% for Mathematical Literacy.

One way of getting it is as follows:

Paper 1: 90 marks out of a possible 150

Paper 2: 90 out of a possible 150 A total of 180 out of 300 = 60%

5. GENERAL EXAMINATION TIPS

- Study the matric timetable. Know when you are going to write the papers you have registered for. There are sometimes two exams on one day so you will have to be super sharp and alert.
 Be sure to check the final timetable in case there are any changes.
- 2. There are less than 123 days to the start of the final exams. This includes all weekends and holidays. Start today and work every day. Set targets for achievement.
- 3. Do not miss **one day of studying** between now and your exams. Work at least two to three hours per day. Keep healthy and alert.
- 4. **Reading** is a hot skill. Reading will change your life. Read at least 1000 words every day. Read everything you can get your hands on. Read accurately and quickly.
- 5. **Writing** is power, but it requires practice. We are all judged, every day, on our writing. We can inspire, impress, persuade, congratulate and express love in writing. Write at least 400 words every day carefully, accurately and beautifully.
- 6. **Resources** are an essential student companion. Work systematically through your question papers and Self-Study Guide. Don't wait for your face-to-face classes or broadcasts to explain it all. Look at what you have to cover for the subject and plan accordingly.
- Your BMI can help you in matric. Your Body mass Index (BMI) is an indication of how healthy
 you are. Calculate your BMI and then exercise and eat healthy throughout the year to keep an
 optimum BMI.
- 8. Academic work requires concentration and focus. Every day you should be engaged in intensive, focused, individual academic work. Turn off iPods, music centres, the TV, the cell phone and have an intensive and rewarding academic work out every day. Except of course if you are using it to access the resources. Be diligent and don't be tempted to watch or access non academic material. Technology is a fabulous platform to learn and prepare for the examinations but it can also be a deterrent if you are not focused and dedicated. Build your brain cells and be the envy of all your friends.
- Good vibes are good for success. Surround yourself with positive people who want you to succeed. Your family and friends will be important ibn supporting you in the next 123 days. Be grateful for their support.
- 10. Matric success requires **Planning and hard work.** Start planning and working today. Read every day. Write and calculate every day. Stick to your year plan

6. Reference

- 1. DBE Mathematical Literacy Grade 12 February Paper1 2014
- 2. DBE Mathematical Literacy Grade 12 February/March Paper2 2015
- 3. DBE Mathematical Literacy Grade12 P1 November 2020
- 4. DBE Mathematical Literacy Grade 12 P2 March 2018
- 5. DBE Mathematical Literacy Grade12 P1 Feb/March 2018
- 6. Eastern Cape Mathematical Literacy Paper 2 June 2014
- 7. Free State Mathematical Literacy Grade 12 P2 June 2021
- 8. https://www.amazon.com
- 9. https://www.boxesonline.co.za
- 10. https://www.builders.co.za
- 11. https://www.foodleclub.com
- 12. Maths Literacy Answer Series Grade 12
- 13. Mind The Gap
- 14. Northern Cape Mathematical Literacy Paper 1 November 2016
- 15. Northern Cape Mathematical Literacy Paper 1 November 2019



7. Acknowledgements

The Mathematical Literacy Second Chance Self Study Guide Booklet was developed by the following Subject Specialist:

- Ms Arden Ellie (Eastern Cape Education Department)
- Ms Thembeka Nethe (Free State Education Department)
- Mr Nzimeni Koba (Free State Education Department)
- Mr Peter Kekana (Gauteng Education Department)
- Mrs Zandile Mdiniso (KwaZulu Natal Education Department)
- Ms Mary Sebela (Limpopo Education Department)
- Mr Kwazinkosi Gwate (Northern Cape Education Department)

The Department of Basic Education (DBE) gratefully acknowledges these officials for giving up their valuable time, families and knowledge to develop this resource for the children of our country.

It was also reviewed by the following Subject Specialist:

- Ms Luleka Nombombo (Eastern Cape Education Department)
- Dr Reinette van der Merwe ((Free State Education Department)
- Ms Nikiwe Zulu (Gauteng Education Department)
- Ms Lorraine Govender (KwaZulu Natal Education Department)
- Ms Saloshni Pillai (KwaZulu Natal Education Department)

A special mention must be made to Ms Masirheni Gladys Nkwinika, the DBE curriculum specialist who, in addition to her contribution to the development of the booklet, co-ordinated and finalised the process.

The development of the Study Guide was managed and coordinated by Ms Cheryl Weston and Dr Sandy Malapile







High Enrolment Self Study Guide Series
This publication is not for sale.

© Copyright Department of Basic Education
www.education.gov.za | Call Centre 0800 202 993