

# **ACIDS AND BASES**

















TA	BLE	E OF CONTENTS	Page
1.		Introduction	2
2.		How to use this self-study guide	3
3.		Acid and basis	
	3.1	Extract from the examination guidelines	4 – 6
	3.2	Mind map	7
	3.3	Definitions	8
	3.4	Arrhenius and Lowrey-Brønsted models	9
	3.5	Strong acids/bases and weak acid/bases	9 – 10
	3.6	Concentrated/Dilute acids/bases	11
	3.7	Conjugate acid-base pairs	12 – 13
	3.8	Hydrolysis	13 – 15
	3.9	pH and the pH scale and pH calculations	15 – 20
	3.10	Titrations and stoichiometric calculations	21 – 27
	3.11	K <sub>a</sub> and K <sub>b</sub> values	28 – 29
4.		Exercises	
	4.1	Multiple choice questions	30 - 32
	4.2	Structured questions	33
	4.3	Typical examination questions	34 - 36
5.		Solutions to exercises	37 – 43
6.		Examination guidance	44
7.		Study and examination tips	45
8.		References	46
9.		Acknowledgement	46



# 1 Introduction

The declaration of COVID-19 as a global pandemic by the World Health Organisation led to the disruption of effective teaching and learning in many schools in South Africa. The majority of learners in various grades spent less time in class due to the phased-in approach and rotational/ alternate attendance system that was implemented by various provinces. Consequently, the majority of schools were not able to complete all the relevant content designed for specific grades in accordance with the Curriculum and Assessment Policy Statements in most subjects.

As part of mitigating against the impact of COVID-19 on the current Grade 12, the Department of Basic Education (DBE) worked in collaboration with subject specialists from various Provincial Education Departments (PEDs) developed this Self-Study Guide. The Study Guide covers those topics, skills and concepts that are located in Grade 12, that are critical to lay the foundation for Grade 12. The main aim is to close the pre-existing content gaps in order to strengthen the mastery of subject knowledge in Grade 12. More importantly, the Study Guide will engender the attitudes in the learners to learning independently while mastering the core cross-cutting concepts.

# 2 How to use the booklet

This booklet is meant to help you improve your understanding of the subject Physical Sciences. It summarises the work that must be studied for examination purposes. This guide does not give full explanations of all the concepts. Its aim is to assist you in the understanding of the important facts as highlighted in the examination guidelines, it gives tips and suggested methods of solving problems, and on how to answer certain questions, your textbook will explain the work in depth, thus it does not replace your textbook, it should be used in conjunction with your preferred textbook. The authors wrote this booklet using their experience in a classroom situation.

This guide aims to help you improve your performance, or to help you score marks in Acids and Bases. Examples are given with solutions/answers, some explanations are provided next to the solution/answer to enhance your understanding. After studying a certain example, using a blank paper/cardboard shield the solution/answer for that example and try to solve it on your own without looking at the answer. Use the provided solutions to mark your own work. If you fail to get it right on the first attempt, do not give up, keep on trying until you can solve it successfully.

Solutions to the exercises are provided in this booklet. Attempt the exercises without looking at the solutions. After doing an exercise compare your solution to the one provided and go through the provided solutions carefully and make sure you understand the steps taken to solve the problem/question. If you cannot do a certain exercise, go back to the relevant section/theory and study it again.

# 3. Acids and Bases

# 3.1 Extracts from the Examination Guidelines

#### **Acid-base reactions**

- Define acids and bases according to Arrhenius and Lowry-Brønsted:
   Arrhenius theory: Acids produce hydrogen ions (H<sup>+</sup>) in solution. Bases produce hydroxide ions (OH<sup>-</sup>) in solution.
  - Lowry-Brønsted theory: An acid is a proton (H<sup>+</sup> ion) donor. A base is a proton (H<sup>+</sup> ion) acceptor.
- Distinguish between strong acids/bases and weak acids/bases with examples. Strong acids ionise completely in water to form a high concentration of H<sub>3</sub>O<sup>+</sup> ions. Examples of strong acids are hydrochloric acid; sulphuric acid and nitric acid. Weak acids ionise incompletely in water to form a low concentration of H<sub>3</sub>O<sup>+</sup> ions. Examples of weak acids are ethanoic acid and oxalic acid.
  - ions. Examples of strong bases are sodium hydroxide and potassium hydroxide. *Weak bases* dissociate/ionise incompletely in water to form a low concentration of OH<sup>-</sup> ions. Examples of weak bases are ammonia, calcium carbonate, potassium

Strong bases dissociate completely in water to form a high concentration of OH-

- carbonate, calcium carbonate, sodium hydrogen carbonate.

  Distinguish between *concentrated* and *dilute* acids/bases.

  Concentrated acids/bases contain a large amount (number of moles) of acid/base
  - in proportion to volume of water.

    Dilute acids/bases contain a small amount (number of moles) of acid/base in proportion to volume of water.
- Write down the reaction equations of aqueous solutions of acids and bases.

Examples: 
$$HC\ell(g) + H_2O(\ell) \rightarrow H_3O^+(aq) + C\ell^-(aq)$$
 (HC $\ell$  is a monoprotic acid.) 
$$NH_3(g) + H_2O(\ell) \rightarrow NH_4^+(aq) + OH^-(aq)$$
 
$$H_2SO_4(aq) + 2H_2O(\ell) \rightarrow 2H_3O^+(aq) + SO_4^{2-}(aq)$$
 (H<sub>2</sub>SO<sub>4</sub> is a diprotic acid.)

- Identify conjugate acid-base pairs for given compounds. When the acid, HA, loses a proton, its conjugate base, A<sup>-</sup>, is formed. When the base, A<sup>-</sup>, accepts a proton, its conjugate acid, HA, is formed. These two are a conjugate acid-base pair.
- Describe a substance that can act as either acid or base as ampholyte. Water is a
  good example of an ampholyte substance. Write equations to show how an
  ampholyte substance can act as acid or base.

• Write down neutralisation reactions of common laboratory acids and bases.

Examples: 
$$HC\ell(aq) + NaOH(aq)/KOH(aq) \rightarrow NaC\ell(aq)/KC\ell(aq) + H_2O(\ell)$$
  
 $HC\ell(aq) + Na_2CO_3(aq) \rightarrow NaC\ell(aq) + H_2O(\ell) + CO_2(g)$   
 $HNO_3(aq) + NaOH(aq) \rightarrow NaNO_3(aq) + H_2O(\ell)$   
 $H_2SO_4(aq) + 2NaOH(aq) \rightarrow Na_2SO_4(aq) + 2H_2O(\ell)$   
 $(COOH)_2(aq) + NaOH(aq) \rightarrow (COO)_2Na_2(aq) + H_2O(\ell)$   
 $CH_3COOH(aq) + NaOH(aq) \rightarrow CH_3COONa(aq) + H_2O(\ell)$ 

Note: The above are examples of equations that learners will be expected to write from given information. However, any other neutralisation reaction can be given in a question paper and used to assess e.g. stoichiometry.

### **Hydrolysis**

- Define hydrolysis as the reaction of a salt with water.
- Determine the approximate pH (equal to, smaller than or larger than 7) of salts in salt hydrolysis.
  - O Hydrolysis of the salt of a weak acid and a strong base results in an alkaline solution i.e. the pH > 7. Examples of such salts are sodium ethanoate, sodium oxalate and sodium carbonate.
  - Hydrolysis of the salt of a strong acid and a weak base results in an acidic solution i.e. the pH < 7. An example of such a salt is ammonium chloride.</li>
  - The salt of a strong acid and a strong bases does not undergo hydrolysis and the solution of the salt will be neutral i.e. pH = 7.

#### **Acid-base titrations**

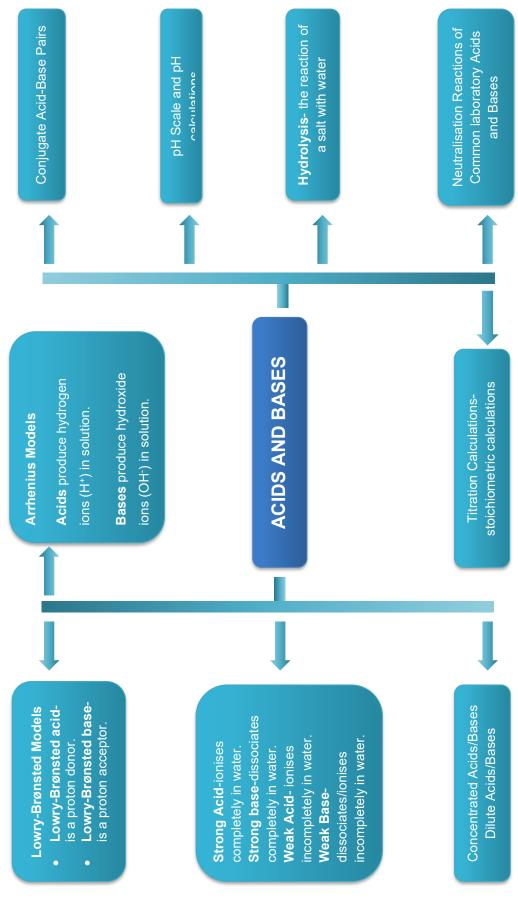
- Motivate the choice of a specific indicator in a titration. Choose from methyl orange, phenolphthalein & bromothymol blue.
- Define the equivalence point of a titration as the point at which the acid /base has completely reacted with the base/acid.
- Define the *endpoint* of a titration as the point where the indicator changes colour.
- Perform stoichiometric calculations based on titrations of a strong acid with a strong base, a strong acid with a weak base and a weak acid with a strong base.
   Calculations may include percentage purity.
- For a titration e.g. the titration of oxalic acid with sodium hydroxide:
  - List the apparatus needed or identify the apparatus from a diagram.
  - Describe the procedure to prepare a standard oxalic acid solution.
  - Describe the procedure to conduct the titration.
  - Describe safety precautions .

- o Describe measures that need to be in place to ensure reliable results.
- o Interpret given results to determine the unknown concentration.

# pH and pH scale

- Explain the pH scale as a scale of numbers from 0 to 14 used to express the acidity or alkalinity of a solution.
- Calculate pH values of strong acids and strong bases using pH = -log[H₃O<sup>+</sup>].
- Define  $K_w$  as the equilibrium constant for the ionisation of water or the ionic product of water, i.e.  $K_w = [H_3O^+][OH^-] = 1 \times 10^{14}$  at 298 K.
- Explain the auto-ionisation of water i.e. the reaction of water with itself to form H<sub>3</sub>O<sup>+</sup> ions and OH<sup>-</sup> ions.
- Interpret  $K_a$  values of acids to determine the relative strength of given acids. Interpret  $K_b$  values of bases to determine the relative strength of given bases.
- Compare strong and weak acids by looking at:
  - o pH (monoprotic and diprotic acids)
  - Conductivity
  - Reaction rate

# 3.2 Mind Map



# 3.3 Definitions

TERM	DEFINITION/EXPLANATION			
Arrhenius Acid	Acids produce hydrogen ions (H <sup>+</sup> ) in solution			
Arrhenius Base	Bases produce hydroxide ions (OH-) in solution			
Lowry-Brønsted Acid	Is a proton (H⁺ ion) donor			
Lowry-Brønsted Base	Is a proton (H⁺ ion) acceptor.			
Strong Acid	Strong acids ionise completely in water to form a high concentration of			
Ottolig Adia	H₃O <sup>+</sup> ions.			
Weak Acid	Weak acids ionise incompletely in water to form a low concentration of $H_{\rm 3}O^{\scriptscriptstyle +}$			
Weak Acid	ions			
Strong Base	Strong bases dissociate completely in water to form a high concentration			
Ottong Base	of OH- ions			
Weak Base	Weak bases dissociate/ionise incompletely in water to form a low			
Weak Base	concentration of OH- ions			
Concentrated Acid	Concentrated acids contain a large amount (number of moles) of acid in			
Solice Hated Acid	proportion to volume of water			
Concentrated Base	Concentrated bases contain a large amount (number of moles) of base in			
Concentrated Dasc	proportion to volume of water			
Dilute Acid	Dilute acids contain a small amount (number of moles) of acid in			
Dilato Aoia	proportion to volume of water.			
Dilute Base	Dilute acids contain a small amount (number of moles) of acid in			
	proportion to volume of water.			
Ampholyte	A substance that can act as acid or base.			
Hydrolysis	Is the reaction of a salt with water			
Equivalence Point of a	Is the point at which the acid /base has completely reacted with the			
titration	base/acid			
End Point of a titration	Is the point where the indicator changes colour			
Ionisation Constant of	Is the equilibrium constant for the ionisation of water			
Water (K <sub>w</sub> )				
Standard solution	A solution of known concentration			

# 3.4 Arrhenius and Lowry-Brønsted Models

#### Examination Guidelines

Arrhenius theory: Acids produce hydrogen ions (H<sup>+</sup>) in solution.

Bases produce hydroxide ions (OH<sup>-</sup>) in solution.

Lowry-Brønsted theory: An acid is a proton (H<sup>+</sup> ion) donor.

A base is a proton (H<sup>+</sup> ion) acceptor.

According to the Arrhenius theory Acids produce hydrogen ions (H<sup>+</sup>) in solution.

e.g.  $HNO_3(aq) \rightarrow H^+(aq) + NO_3^-(aq)$ ,  $H^+$  was produced thus it's an Arrhenius acid,

Bases produce hydroxide ions (OH-) in solution.

e.g.  $KOH(aq) \rightarrow K^{+}(aq) + OH^{-}(aq)$ , **OH**<sup>-</sup> was produced, thus it's an Arrhenius base.

According to the Lowry-Brønsted theory, an acid is a proton (H<sup>+</sup> ion) donor, and a base is a proton (H<sup>+</sup> ion) acceptor.

e.g 
$$HNO_3(aq) + H_2O(\ell) \rightleftharpoons H_3O^+(aq) + NO_3^-(aq)$$

 $HNO_3$  donated a proton to  $H_2O$ , it is a Lowry-Brønsted acid, and  $H_2O$  accepted the proton, so it is a Lowry-Brønsted base.

# 3.5 Strong acids/bases and weak acids/bases

### Examination Guidelines

**Strong** acids ionise **completely** in water to form a high concentration of H<sub>3</sub>O<sup>+</sup> ions.


Weak acids ionise incompletely in water to form a low concentration of H<sub>3</sub>O<sup>+</sup> ions.

Strong bases dissociate completely in water to form a high concentration of OH- ions.

Weak bases dissociate/ionise incompletely in water to form a low concentration of OH- ions.

#### **Acids**

Strong acids ionise completely in water to form a high concentration of H<sub>3</sub>O<sup>+</sup> ions.






• A-

**O** H<sup>+</sup>

The acid HA ionised completely. There are **no** HA molecules present. Only ions are present.

Weak acids ionise incompletely in water to form a low concentration of H<sub>3</sub>O<sup>+</sup> ions.





• A-

O H+

The acid HA ionised incompletely. HA molecules are still present. Very few ions are present.

#### **Bases**

Strong bases *dissociate completely* in water to form a high concentration of OH<sup>-</sup> ions. (In a NaOH solution, all the base dissociate to form ions, there are now Na<sup>+</sup> and OH<sup>-</sup> ions in the container)

Weak bases dissociate/ionise incompletely in water to form a low concentration of OH-ions. (There are fewer ions in the solution compared to the base itself, e.g. in a  $Zn(OH)_2$  solution there is a low amount of  $Zn^{2+}$  and  $OH^-$  ions compared to the  $Zn(OH)_2$  molecules)

Please familiarise yourself with the list/table given below.

STRONG ACIDS	STRONG BASES	
HCℓ - Hydrochloric acid (monoprotic)	NaOH – Sodium hydroxide	
HNO3 – Nitric acid (monoprotic)	KOH – Potassium hydroxide	
H2SO4 – Sulphuric acid (diprotic)	LiOH – Lithium hydroxide	
H3PO4 – Phosphoric acid (triprotic)	Ba(OH)2 – Barium hydroxide	
WEAK ACIDS	WEAK BASES	
CH3COOH – Acetic acid	NH3 - Ammonia	
(COOH)2 - Oxalic acid	Zn(OH)2 – Zinc hydroxide	

Note:

A monoprotic acid is an acid that can donate one proton only.

e.g. **H** Cl

Only **ONE** proton is available/can be donated.

A diprotic acid is an acid that can donate a maximum of two protons.

e.g. H<sub>2</sub> SO<sub>4</sub>

**TWO** protons are available/can be donated.

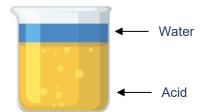
# 3.6 Concentrated/Dilute Acids/Bases

#### **Examination Guidelines**

Concentrated acids/bases contain a large amount (number of moles) of acid/base in proportion to volume of water.

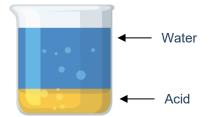
*Dilute* acids/bases contain a small amount (number of moles) of acid/base in proportion to volume of water.

Concentrated acids/bases contain a large amount (number of moles) of acid/base in proportion to volume of water.



There is 'more' acid than water in the solution, i.e., there is a large amount of acid in proportion to the volume of water.

Dilute acids/bases contain a small amount (number of moles) of acid/base in proportion to volume of water.



There is 'less' acid than water in the solution, i.e., there is a small amount of acid in proportion to the volume of water.

Note: The diagrams just show the proportion of acid to volume of water in the solution, not that the water is above the acid, or they have different densities and they cannot mix.

#### Note:

A dilute acid is not a weak acid, a weak acid can either be concentrated or dilute.

A **concentrated** acid is **not** a **strong** acid, a strong acid can be concentrated or dilute.

A **strong** acid/base conducts electricity better than a **weak** acid/base because of the greater number of ions in solutions, since the strong acid ionises/ the strong base dissociates completely, provided the strong acid/base and the weak acid/base have equal concentrations.

A strong acid/base reacts very fast due to the high concentration of ions (the acid ionises or the base dissociates completely in water)

# 3.7 Conjugate acid-base pairs

#### **Examination Guidelines**

Identify conjugate acid-base pairs for given compounds. When the acid, HA, loses a proton, its conjugate base, A<sup>-</sup>, is formed. When the base, A<sup>-</sup>, accepts a proton, its conjugate acid, HA, is formed. These two are a conjugate acid-base pair.

Describe a substance that can act as either acid or base as *ampholyte*. Water is a good example of an *ampholyte* substance. Write equations to show how an *ampholyte* substance can act as acid or base.

You must be able to write balanced equations of aqueous solutions of acids and bases and be able to identify conjugate acid-base pairs.

Conjugate acid-base pairs are compounds that differ from each other by a proton (H<sup>+</sup> ion)

To form a conjugate acid, add a proton.

# **Example**

The conjugate acid of:

- (a) NH<sub>3</sub> is NH<sub>4</sub> (A proton (H<sup>+</sup>) was added to NH<sub>3</sub>)
- (b) HCO<sub>3</sub> is H<sub>2</sub>CO<sub>3</sub> (A proton (H<sup>+</sup>) was added to HCO<sub>3</sub>)

To form a conjugate base, remove a proton.

This may assist especially when answering multiple choice questions.

### Example

The conjugate base of:

- (a) HCO<sub>3</sub> is CO<sub>3</sub><sup>2-</sup> (A proton was removed from HCO<sub>3</sub>)
- (b) H<sub>2</sub>O is OH<sup>-</sup> (A proton was removed from H<sub>2</sub>O)

#### **Example**

Identify conjugate acid base pairs.

Base 1 Acid 1

$$NH_{3}(aq) + H_{2}O \Rightarrow NH_{4}^{+}(aq) + OH^{-}(aq)$$
Acid 2 Base

NH<sub>3</sub> and NH<sub>4</sub><sup>+</sup> and, H<sub>2</sub>O and H<sub>3</sub>O<sup>+</sup>.

The conjugate acid-base pairs are:

#### **Forward reaction**

NH<sub>3</sub> is a base because it accepts a proton from H<sub>2</sub>O, and H<sub>2</sub>O is an acid because it donates a proton to NH<sub>3</sub>.

#### **Reverse reaction**

NH<sub>4</sub><sup>+</sup> is an acid because it donates a proton to OH<sup>-</sup>, and OH<sup>-</sup> is a base because it accepts a proton from NH<sub>4</sub><sup>+</sup>.



#### **Exercise**

Identify conjugate acid-base pairs in the following balanced equations.

(a)  $HCO_3(aq) + H_2O(\ell) \rightleftharpoons H_2CO_3(aq)$ 

Hydroxide ion +(OH-(aq) Hydronium ion

(b)  $HCO_3^-(aq) + H_2O(\ell) \rightleftharpoons CO_3^{2-}(aq) + (H_3O^+(aq))$ 

#### Solution

- (a) H<sub>2</sub>CO<sub>3</sub> is the conjugate acid of HCO<sub>3</sub>- (base) OH is the conjugate base of H<sub>2</sub>O (acid)
- (b)  $CO_3^-$  is the conjugate base of  $HCO_3^{--}$  (acid) H<sub>3</sub>O<sup>+</sup> is the conjugate acid of H<sub>2</sub>O (base)

(a) HCO<sub>3</sub>- is a base and in (b) it is an acid, thus HCO<sub>3</sub> is an **ampholyte**, i.e., it can act as either an acid or a base. H<sub>2</sub>O is also an ampholyte as can be seen in both (a) and (b).

#### 3.8 **Hydrolysis**

#### **Examination Guidelines**

Define hydrolysis as the reaction of a salt with water.

Determine the approximate pH (equal to, smaller than or larger than 7) of salts in salt hydrolysis.

- Hydrolysis of the salt of a weak acid and a strong base results in an alkaline solution i.e. the pH > 7. Examples of such salts are sodium ethanoate, sodium oxalate and sodium carbonate.
- Hydrolysis of the salt of a strong acid and a weak base results in an acidic solution i.e. the pH < 7. An example of such a salt is ammonium chloride.
- The salt of a strong acid and a strong bases does not undergo hydrolysis and the solution of the salt will be neutral i.e. pH = 7.

Hydrolysis is the reaction of a salt with water.

The salt of a *strong acid* and a *weak base* is acidic, pH < 7.

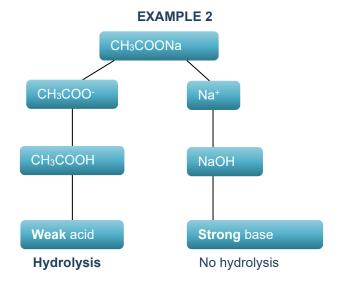
The salt of a weak acid and a strong base is basic, pH > 7.

The salt of a strong acid and a strong base does not undergo hydrolysis.

# **EXAMPLE 1** NH<sub>4</sub>Cl NH<sub>4</sub><sup>+</sup> Cl-HCl NH<sub>3</sub> Strong acid Weak base **Hydrolysis** No Hydrolysis

 $NH_4^+$  (aq)+ $H_2O(\ell) \Rightarrow H_3O^+$ (aq) +  $NH_3$ (aq)

The salt is acidic, a strong acid reacted with a weak base OR H<sub>3</sub>O+ which is an acid is formed.



 $CH_3COO^{-}(aq) + H_2O(\ell) \rightleftharpoons CH_3COOH(aq) + OH^{-}(aq)$ 

The salt is **basic**, a **strong base** reacted with a weak acid OR OH-which is a base is formed.

#### **STEPS**

- Split the salt into ions.
- · Identify the acid and the base that formed the salt.

i.e.  $NH_3(aq)+HC\ell(aq) \rightarrow NH_4C\ell(aq)$ 

- Classify the acid and the base as strong or weak.
- The ion of the weak species OR acid/base will undergo hydrolysis.
- It forms the original acid/base and a hydronium or hydroxide ion when it reacts with water.

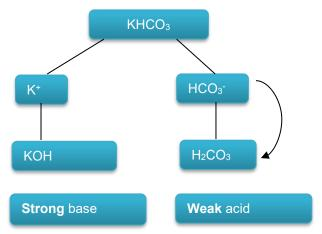
#### **STEPS**

- Split the salt into ions.
- · Identify the acid and the base that formed the salt. i.e. CH<sub>3</sub>COOH(aq) + NaOH(aq) →  $CH_3COOH(aq) + H_2O(\ell)$
- · Identify the strength of the acid and the base.
- The ion of the weak species OR acid/base will undergo hydrolysis.
- It forms the original acid/base and a hydronium or hydroxide ion when it reacts with water

#### **Exercise**

Is the salt KHCO<sub>3</sub> acidic or basic? Explain with the aid of a balanced chemical equation.

#### Solution



 $HCO_3^-(aq) + H_2O(\ell) \rightleftharpoons H_2CO_3(aq) + OH^-(aq)$ 

The salt is **basic**, OH<sup>-</sup> is formed which is a base (A strong base reacted with a weak acid)

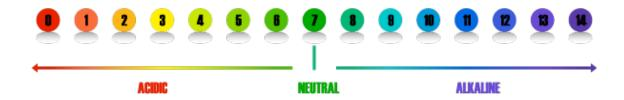
# 3.9 pH and the pH scale and pH calculations

#### **Examination Guidelines**

- Explain the pH scale as a scale of numbers from 0 to 14 used to express the acidity or alkalinity of a solution.
- Calculate pH values of strong acids and strong bases using pH = -log[H<sub>3</sub>O<sup>+</sup>].
- Define the concept of K<sub>w</sub> as the equilibrium constant for the ionisation of water the ionic product of water (ionisation constant of water).
- Explain the auto-ionisation of water i.e. the reaction of water with itself to form H₃O<sup>+</sup> ions and OH<sup>-</sup> ions.

The pH scale is a scale of numbers from 0 to 14 used to express the acidity or alkalinity of a solution.

Acids have a pH less than 7 (pH<7), a neutral solution has a pH equal to 7 (pH=7), bases have a pH greater than 7 (pH>7).



Acid-base indicators are used to test the pH of solutions, the common indicators are:

- Methyl orange (red in an acidic solution and yellow in a basic solution)
- Bromothymol blue (yellow in an acidic solution and blue in a basic solution)
- Phenolphthalein (colourless in an acidic solution and pink in a basic solution)

#### Calculation of pH

To calculate the pH of a solution the concentration of  $H_3O^+$  must be known or be determined. The reaction of water with itself produces  $H_3O^+$  and  $OH^-$  ions, it is called the auto-ionisation of water. The equation is given below:

$$H_2O(\ell) + H_2O(\ell) \rightleftharpoons H_3O^+(aq) + OH^-(aq)$$

The expression for the equilibrium constant of the chemical equation given above is:

$$k_{w} = \frac{[H_{3}O^{+}][OH^{-}]}{[H_{2}O]^{2}}$$

the concentration of water is very large (constant) compared to the concentrations of  $H_3O^+$  and  $OH^-$  water is a pure liquid so its concentration will be 1 mol.dm<sup>-3</sup>, it can therefore be omitted from the equilibrium expression, thus  $k_w = \frac{[H_3O^+][OH^-]}{1}$ , this expression is called the **ionic product** of water, the symbol  $K_w$  is used,  $K_w = [H_3O^+][OH^-]$ .  $K_w = 1 \times 10^{-14}$  at 25°C.

For a **neutral** solution  $[H_3O^+] = [OH^-] = 1 \times 10^{-7} \text{ mol} \cdot \text{dm}^{-3}$ .

For an **acidic** solution  $[H_3O^+] > 1 \times 10^{-7} \text{ mol} \cdot \text{dm}^{-3}$  and  $[H_3O^+] > [OH^-]$ .

For a **basic** solution  $[H_3O^+] < 1 \times 10^{-7}$  and  $[H_3O^+] < [OH^-]$ .

Copy and complete the following table, use  $K_W = [H_3O^+][OH^-] = 1 \times 10^{-14}$ 

рН	2	3	5	6	7	9	10	12	13
[H₃O <sup>+</sup> ] mol·dm <sup>-3</sup>	1×10 <sup>-2</sup>	1×10 <sup>-3</sup>		1×10 <sup>-6</sup>		1×10 <sup>-9</sup>		1×10 <sup>-12</sup>	1×10 <sup>-13</sup>
[OH <sup>-</sup> ] mol·dm <sup>-3</sup>			1×10 <sup>-9</sup>	1×10 <sup>-8</sup>	1×10 <sup>-7</sup>	1×10 <sup>-5</sup>	1×10 <sup>-4</sup>		

#### **Solution**

Use the expression  $[H_3O^+][OH^-]=1\times10^{-14}$  to calculate the unknown value,

e.g. 
$$[H_3O^+][OH^-]=1\times10^{-14}$$

$$[H_3O^+](1\times10^{-13})=1\times10^{-14}$$

Therefore,  $[H_3O^+]=1\times10^{-1}$  mol·dm<sup>-3</sup>

рН	2	3	5	6	7	9	10	12	13
[H <sub>3</sub> O <sup>+</sup> ] mol·dm <sup>-3</sup>	1×10 <sup>-2</sup>	1×10 <sup>-3</sup>	1×10 <sup>-5</sup>	1×10 <sup>-6</sup>	1×10 <sup>-7</sup>	1×10 <sup>-9</sup>	1×10 <sup>-10</sup>	1×10 <sup>-12</sup>	1×10 <sup>-13</sup>
[OH-] mol·dm-3	1×10 <sup>-12</sup>	1×10 <sup>-11</sup>	1×10 <sup>-9</sup>	1×10 <sup>-8</sup>	1×10 <sup>-7</sup>	1×10 <sup>-5</sup>	1×10 <sup>-4</sup>	1×10 <sup>-2</sup>	1×10 <sup>-1</sup>

For pH calculations the formula  $pH = -log[H_3O^+]$  is used.

You are expected to calculate the pH of solutions of **strong acids** and **strong bases** only.

# Steps to follow when calculating the pH of an acid.

- Write down a balanced equation for the ionisation reaction of the acid (reaction with water)
- Use ratios to determine the concentration of [H<sub>3</sub>O<sup>+</sup>].
- Substitute the concentration of  $[H_3O^+]$  in the formula  $pH = -log[H_3O^+]$ .

### **Examples**

1. Calculate the pH of a 0,2 mol·dm<sup>-3</sup> HNO<sub>3</sub> solution.

```
HNO<sub>3</sub>(aq) + H<sub>2</sub>O(\ell) \rightleftharpoons H<sub>3</sub>O<sup>+</sup>(aq) + NO<sub>3</sub> (aq)

0,2 mol·dm<sup>-3</sup>

0,2 mol·dm<sup>-3</sup> (1:1 ratio) (monoprotic acid)

\therefore [H<sub>3</sub>O<sup>+</sup>] = 0,2 mol·dm<sup>-3</sup>

pH = -log [H<sub>3</sub>O<sup>+</sup>]

= -log (0,2)

= 0,699 (Note: pH does not have a unit)
```

2. Calculate the pH of a 0,25 mol·dm<sup>-3</sup> H<sub>2</sub>SO<sub>4</sub> solution.

$$H_2SO_4(aq) + H_2O(\ell) \rightleftharpoons 2H_3O_4^+(aq) + SO_4^{2-}(aq)$$
0,25 mol·dm<sup>-3</sup>

$$2(0,25) \text{ mol·dm}^{-3} \text{ (1:2 ratio)} \text{ (diprotic acid)}$$
 $[H_3O^+] = 0,5 \text{ mol·dm}^{-3}$ 

$$pH = -log [H_3O^+]$$

$$= -log (0,5)$$

$$= 0,301$$

# Steps to follow when calculating the pH of a base.

- Write down a balanced equation for the dissociation reaction of the base.
- Use ratios to determine the **concentration of [OH-]**.
- Use k<sub>w</sub> to calculate the concentration of [H<sub>3</sub>O<sup>+</sup>]
- Substitute the concentration of [H<sub>3</sub>O<sup>+</sup>] in the formula pH = -log[H<sub>3</sub>O<sup>+</sup>].

# **Examples**

1. Calculate the pH of a 0,4 mol·dm<sup>-3</sup> NaOH solution.

NaOH(aq) 
$$\rightleftharpoons$$
 Na<sup>+</sup>(aq) + OH<sup>-</sup>(aq)

0,4 mol·dm<sup>-3</sup>

0,4 mol·dm<sup>-3</sup> (1:1 ratio)

 $\therefore$  [OH<sup>-</sup>] = 0,4 mol·dm<sup>-3</sup>

[H<sub>3</sub>O<sup>+</sup>][OH<sup>-</sup>]=1×10<sup>-14</sup>

[H<sub>3</sub>O<sup>+</sup>](0,4)=1×10<sup>-14</sup>
 $\therefore$  [H<sub>3</sub>O<sup>+</sup>] = 2,5 ×10<sup>-14</sup> mol·dm<sup>-3</sup>

pH = -log [H<sub>3</sub>O<sup>+</sup>]

= -log (2,5 ×10<sup>-14</sup>)

= 13,602

2. Calculate the pH of a 0,01 mol·dm<sup>-3</sup> Ba(OH)<sub>2</sub> solution.

Ba(OH)<sub>2</sub>(aq) 
$$\Rightarrow$$
 Ba<sup>2+</sup>(aq) + 2OH<sup>-</sup>(ag)  
0,01 mol·dm<sup>-3</sup> 2(0,01) mol·dm<sup>-3</sup> (1:2 ratio)  
 $\therefore$  [OH<sup>-</sup>] = 0,02 mol·dm<sup>-3</sup>  
[H<sub>3</sub>O<sup>+</sup>][OH<sup>-</sup>]=1×10<sup>-14</sup>  
[H<sub>3</sub>O<sup>+</sup>](0,02)=1×10<sup>-14</sup>  
 $\therefore$  [H<sub>3</sub>O<sup>+</sup>] = 5 ×10<sup>-13</sup> mol·dm<sup>-3</sup>  
pH = -log [H<sub>3</sub>O<sup>+</sup>]  
= -log (5 ×10<sup>-13</sup>)  
= 12,301

# Calculating the concentration of an acid or base if given the pH

1. Calculate the concentration of the acid HCl with a pH = 4,5

#### Solution

- Write down a balanced equation for the ionisation reaction of the acid (reaction with water)
- Substitute the pH value in the formula pH =  $-log[H_3O^+]$  and calculate the concentration of  $[H_3O^+]$  using antilog, use the button on your calculator, i.e., press  $2^{nd}$  F/SHIFT then log
- Use ratios to determine the concentration of the acid.

```
HC\ell(aq) + H_2O(\ell) \rightleftharpoons H_3O^+(aq) + C\ell^-(aq) pH = -log [H_3O^+] 4,5 = -log [H_3O^+] [H_3O^+] = 10^{-4.5} = 3,162 \times 10^{-5} \text{ mol} \cdot dm^{-3}
```

Therefore [HC $\ell$ ] = 3,162 × 10<sup>-5</sup> mol·dm<sup>-3</sup> (1:1 ratio)

2. Calculate the concentration of the base  $Ca(OH)_2$  with a pH of 11,2.

### Solution

- Write down a balanced equation for the dissociation reaction of the base.
- Substitute the pH value in the formula pH =  $-log[H_3O^+]$  and calculate the concentration of  $[H_3O^+]$  using antilog, use the button 10 on your calculator, i.e., press 2<sup>nd</sup> F/SHIFT then log
- Use k<sub>w</sub> to calculate the concentration of OH<sup>-</sup>.
- Use ratios to determine the concentration of the base.

```
Ca(OH)_2(aq) \quad \rightleftharpoons \quad Ca^{2+}(aq) + 2OH^{-}(aq)
pH = -log [H_3O^{+}]
11,2 = -log [H_3O^{+}]
[H_3O^{+}] = 10^{-11,2}
= 6,310 \times 10^{-12} \text{ mol·dm}^{-3}
[H_3O^{+}][OH^{-}] = 1 \times 10^{-14}
(6,310 \times 10^{-12}) [OH^{-}] = 1 \times 10^{-14}
[OH^{-}] = 0,00158 \text{ mol·dm}^{-3}
Therefore [Ca(OH)_2] = \frac{1}{2} (0,00158) = 0,0007924 (7,924 \times 10^{-4}) \text{ mol·dm}^{-3} (\textbf{ratio 2:1})
```

# 3.10 Titrations and Stoichiometric Calculations

#### Examination Guidelines

Write down neutralisation reactions of common laboratory acids and bases.

Examples:  $HC\ell(aq) + NaOH(aq)/KOH(aq) \rightarrow NaC\ell(aq)/KC\ell(aq) + H_2O(\ell)$  $HC\ell(aq) + Na_2CO_3(aq) \rightarrow NaC\ell(aq) + H_2O(\ell) + CO_2(g)$  $HNO_3(aq) + NaOH(aq) \rightarrow NaNO_3(aq) + H_2O(\ell)$  $H_2SO_4(aq) + 2NaOH(aq) \rightarrow Na_2SO_4(aq) + 2H_2O(\ell)$  $(COOH)_2(aq) + NaOH(aq) \rightarrow (COO)_2Na_2(aq) + H_2O(\ell)$  $CH_3COOH(aq) + NaOH(aq) \rightarrow CH_3COONa(aq) + H_2O(\ell)$ 

Note: The above are examples of equations that learners will be expected to write from given information. However, any other neutralisation reaction can be given in a question paper and used to assess e.g. stoichiometry calculations.

- Motivate the choice of a specific indicator in a titration. Choose from methyl orange, phenolphthalein & bromothymol blue.
- The equivalence point of a titration as the point at which the acid /base has completely reacted with the base/acid.
- The endpoint of a titration as the point where the indicator changes colour.
- Perform stoichiometric calculations based on titrations of a strong acid with a strong base, a strong acid with a weak base and a weak acid with a strong base. Calculations may include percentage purity.

#### **Terms**

Neutralisation is a chemical reaction in which an acid and a base interact, with the formation of a salt and water, carbon dioxide will also be formed if a carbonate is used. (see table below)

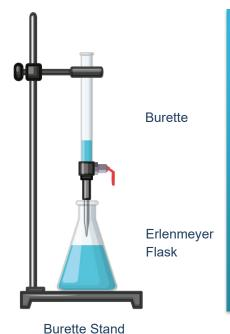
A titration is when a standard solution (solution of known concentration) is added to the sample solution (unknown concentration) until the end point (the point where the indicator changes colour) is reached.

### Examples

```
HCl(aq) + NaOH(aq) \rightarrow NaCl(aq) + H<sub>2</sub>O(l)
HC\ell(aq) + Na_2CO_3(aq) \rightarrow NaC\ell(aq) + H_2O(\ell) + CO_2(g)
```



The following setup is used in a titration:



An **acid-base indicator** is used to determine the **end point** of a titration. You must be able to choose the correct indicator for a titration.

ACID	BASE	INDICATOR	pH colour change range
Strong	Strong	Bromothymol blue	6,0 – 7,6
Strong	Weak	Methyl Orange	3,2 - 4.4
Weak	Strong	Phenolphthalein	8,2 – 10,0

e.g., For a titration of NaOH (strong base) against HCl (strong acid), bromothymol blue is used. The equivalence point for the reaction of a strong acid and a strong base is approximately 7.

# 3.10.1 Basic Calculations

# **Tips**

- 1. Calculate the number of moles, if given volume and concentration of a substance using n =  $^{m}$  cV OR n= $^{m}$  if given a mass.
- 2. Use the mole ratio from the balanced equation to calculate the number of moles of the other substance required.
- 3. Simply calculate the concentration, volume or mass of the substance depending on what is asked, using  $c = \frac{n}{v}$  OR  $n = \frac{m}{M}$ .

# **Examples**

1. Calculate the concentration of 4 g magnesium hydroxide dissolved in 24 ml of distilled water.

 $M[Mg(OH)_2] = 24 + 2(16) + 2(1) = 58 g \cdot mol^{-1}$ 

$$n = \frac{m}{M}$$

$$n = \frac{4}{58}$$

$$= 0.06896 \text{ mol}$$

$$c = \frac{n}{V}$$
=  $\frac{0,06896}{0,024}$ 
= 2,873 mol·dm<sup>-3</sup>

Calculate the molar mass of Mg(OH)<sub>2</sub>

• Calculate the number of moles using  $n = \frac{m}{M}$ ,

• Convert ml/cm³ to dm³ by dividing the volume by 1000.

• Calculate the concentration using the formula  $c = \frac{n}{V}$ 

$$1 \text{ cm}^3 = 1 \text{ ml}$$

$$1000 \text{ cm}^3 = 1 \text{ dm}^3$$

$$1 \text{ dm}^3 = 1 \text{ L}$$

2. Calculate the mass of H<sub>2</sub>SO<sub>4</sub> in 30 cm<sup>3</sup> of a 0,02 mol·dm<sup>-3</sup> solution.

$$c = \frac{n}{V}$$

$$0,02 = \frac{n}{0,03}$$

$$n = 0,0006 \text{ mol}$$

$$n = \frac{m}{M}$$

$$0,0006 = \frac{m}{98}$$

$$m = 0,0588 \text{ g}$$

- Convert ml/cm³ to dm³ by dividing the volume by 1000.
- Calculate the number of moles using the formula  $c = \frac{n}{V}$
- Calculate the molar mass of H<sub>2</sub>SO<sub>4</sub>.
- Calculate the mass using the formula  $n = \frac{m}{M}$ ,

# 3.10.2 Dilution Calculations

Dilution is required when we prepare a certain concentration of a solution from a more concentrated solution. When diluting a solution, the **number of moles does NOT CHANGE**, the number of moles before dilution( $n_1$ ) = number of moles after dilution( $n_2$ ).

From  $n_1=c_1V_1$  (before dilution) and  $n_2=c_2V_2$  (after dilution), it can be deduced that  $c_1V_1=c_2V_2$ 

#### **Example**

Calculate the volume of  $0.5 \text{ mol} \cdot \text{dm}^{-3} \text{ H}_2 \text{SO}_4$  that must be added to give  $50 \text{ cm}^3$  of the  $\text{H}_2 \text{SO}_4$  with concentration  $0.025 \text{ mol} \cdot \text{dm}^{-3}$ .

### Solution

$$c_1V_1=c_2V_2$$
  
(0,5) $V_1=(0,025)(50)$   
 $V_1=2,5 \text{ cm}^3$ 

# 3.10.3 Stoichiometric Calculations

If given a mass use  $n = \frac{m}{M}$  to calculate the number of moles, the same formula will be used to calculate a required mass.

If given concentration and volume use  $c = \frac{n}{V}$  to calculate the number of moles

Use mol ratios to calculate the number of moles of the required substance or solution.

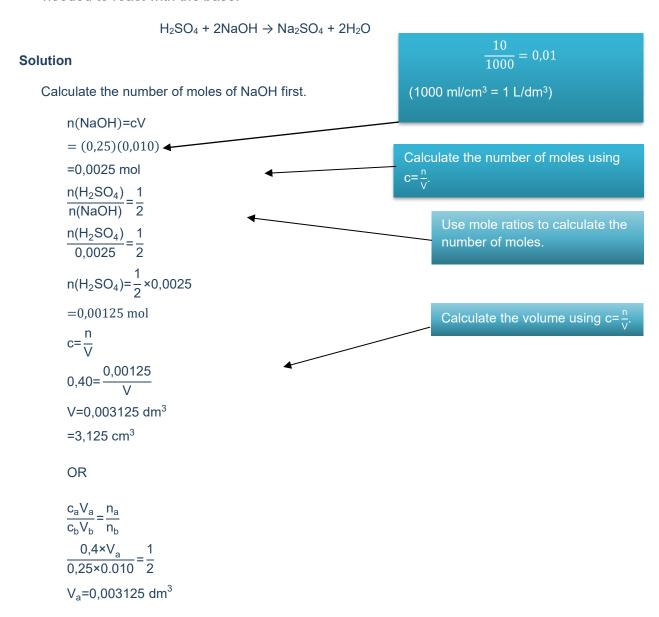
Calculate the required concentration or volume by using  $c = \frac{n}{V}$ 

If **initial** or **excess** amounts are mentioned, the formulae  $n_{excess} = n_{initial} - n_{reacted}$ ,

 $n_{initial} = n_{reacted} + n_{excess}$  or  $n_{reacted} = n_{initial} - n_{excess}$  should be used.

#### **Example**

1. 10 ml of a 0,25 mol·dm<sup>-3</sup> sodium hydroxide solution reacts with 0,40 mol·dm<sup>-3</sup> H<sub>2</sub>SO<sub>4</sub> according to the balanced chemical equation given below. Calculate the volume of acid needed to react with the base.



A learner adds a sample of calcium carbonate to 50,0 cm<sup>3</sup> of hydrochloric acid of concentration 1,0 mol.dm<sup>-3</sup>. The hydrochloric acid is in **excess**.

The balanced equation for the reaction that takes place is:

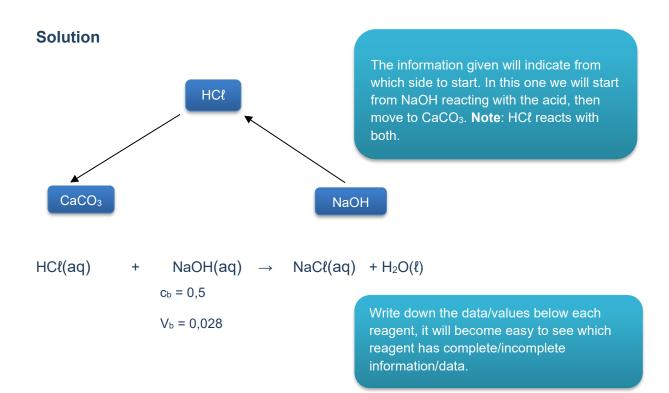
$$CaCO_3 + 2HC\ell \rightarrow CaC\ell_2 + CO_2 + H_2O$$

The excess HCℓ is now neutralised by 28,0 cm³ of a 0,5 mol.dm⁻³ sodium hydroxide solution.

The balanced equation for this reaction is:

$$HC\ell + NaOH \rightarrow NaC\ell + H_2O$$

Calculate the mass of calcium carbonate in this sample.



Step 1: Calculate the total number of moles of HCl (initial)

 $n(HCI)_{initial} = cV$ =(1,0)(0,050) =0,05 mol

Step 2: Calculate the number of moles of NaOH.

$$\begin{split} HC\ell(aq) + NaOH(aq) &\rightarrow NaC\ell(aq) + H_2O(\ell) \\ c_b &= 0.5 \end{split}$$
 
$$V_b = 0.028 \label{eq:Vb}$$

Write down the data/values below each reagent, it will become easy to see which reagent has complete/ incomplete information/data.

n(NaOH)=cV=(0,5)(0,028) =0,014 mol Step 3: Calculate the number of moles HCl in excess (reacted with NaOH).

$$\frac{n(HCI)}{n(NaOH)} = \frac{1}{1}$$

$$\frac{n(HCI)}{0,014} = \frac{1}{1}$$

$$n(HCI)_{excess} = 0,014 \text{ mol}$$

Step 4: Calculate the total number of moles of HCl reacted (reacted with CaCO<sub>3</sub>)

$$n(HC\ell)_{reacted} = n(HC\ell)_{initial} - n(HC\ell)_{excess}$$
  
= 0,05 - 0,014  
= 0,036 mol

Step 5: Calculate the number of moles of CaCO3 reacted with HCl.

CaCO<sub>3</sub> + 2HC
$$\ell$$
  $\rightarrow$  CaC $\ell$ <sub>2</sub> + CO<sub>2</sub> + H<sub>2</sub>O
$$n_a = 0,036$$

$$\frac{n(CaCO_3)}{n(HCI)} = \frac{1}{2}$$

$$\frac{n(CaCO_3)}{0,036} = \frac{1}{2}$$

$$= \frac{1}{2} \times 0,036$$
=0,018 mol

Step 6: Calculate the mass of CaCO<sub>3</sub>.

$$n = \frac{m}{M}$$

$$0.018 = \frac{m}{100}$$

$$= 0.018 \times 100$$

$$= 1.8 \text{ g}$$

Calculate the molar mass of CaCO<sub>3</sub>.

$$M[CaCO_3] = 40+12+3(16)$$
  
= 100 g·mol<sup>-1</sup>

# 3.11 K<sub>a</sub> and K<sub>b</sub> values

- Interpret  $K_a$  values of acids to determine the relative strength of given acids. Interpret  $K_b$  values of bases to determine the relative strength of given bases.
- Compare strong and weak acids by looking at:
  - o pH (monoprotic and diprotic acids)
  - Conductivity
  - Reaction rate

 $K_a$  is the ionisation constant of an acid and  $k_b$  is the dissociation/ionisation constant of a base. The ionisation constants are a measure of the relative strength of an acid or base. Strong acids have large  $k_a$  values, because they ionise completely, and weak acids have small  $k_a$  values since they ionise incompletely/partially.

Strong bases have large  $k_b$  values, because they dissociate completely, and weak bases have small  $k_b$  values since they ionise/dissociate incompletely/partially.

Strong acids have  $K_a$  values larger than 1 Weak acids have  $K_a$  values smaller than 1

Table: Ka values of some common acids

Formula	Name	K <sub>a</sub> values	Туре
HBr	Hydrobromic acid	1×10 <sup>9</sup>	Strong acid
НСℓ	Hydrochloric acid	1,3×10 <sup>6</sup>	Strong acid
H <sub>2</sub> SO <sub>4</sub>	Sulphuric acid	1 <sup>st</sup> H <sup>+</sup> :1×10 <sup>3</sup> 2 <sup>nd</sup> H <sup>+</sup> :1×10 <sup>-2</sup>	Strong acid
HNO <sub>3</sub>	Nitric acid	1×10 <sup>9</sup>	Strong acid
(COOH) <sub>2</sub>	Oxalic acid	1 <sup>st</sup> H <sup>+</sup> :5,5×10 <sup>-2</sup> 2 <sup>nd</sup> H <sup>+</sup> :1×10 <sup>-5</sup>	Weak acid
CH₃COOH	Ethanoic acid	1,7×10 <sup>-7</sup>	Weak acid

# **Examples**

1. Write down the  $k_a$  or  $k_b$  expressions of the following acids/bases.

(a) 
$$NH_3$$
 (aq) +  $H_2O(\ell)$   $\rightleftharpoons$   $NH_4^+$  (aq) +  $OH_2^-$  (aq)

(b) 
$$HNO_3$$
 (aq) +  $H_2O$  ( $\ell$ )  $\rightleftharpoons H_3O^+$  (aq) +  $NO_3^-$  (aq)

Use the same principles as used when writing  $k_c$  in chemical equilibrium, i.e. liquids and solids are not included in the expression.

#### Solution

(a) 
$$k_b = \frac{[NH_4^+][OH^-]}{[NH_3]}$$

(b)  $k_a = \frac{[H_3O^+][NO_3]}{[HNO_3]}$ 

Since HNO<sub>3</sub> is a strong acid, its k<sub>a</sub> value will be large.

Since NH<sub>3</sub> is a weak base, its k<sub>b</sub>

value will be small.

2. The K<sub>a</sub> values for two weak acids are as follows:

NAME	FORMULA	K <sub>A</sub>
Oxalic acid	(COOH) <sub>2</sub>	5,5×10 <sup>-2</sup>
Carbonic acid	H <sub>2</sub> CO <sub>3</sub>	4,5×10 <sup>-7</sup>

Which acid, Oxalic acid or Carbonic acid, is stronger? Give a reason for the answer.

#### **Solution**

Oxalic acid has a higher Ka value/Carbonic acid has a lower Ka value.

# 4. Exercises

# 4.1 Multiple Choice Questions

- 1 Which ONE of the following solutions has the highest conductivity?
  - A 0,1 mol·dm<sup>-3</sup> H<sub>2</sub>CO<sub>3</sub>
  - B 0,1 mol·dm<sup>-3</sup> (COOH)<sub>2</sub>
  - C 0,1 mol·dm<sup>-3</sup> HNO<sub>3</sub>
  - D 0,1 mol·dm<sup>-3</sup> CH<sub>3</sub>COOH

(2)

2 Consider the following acids:

ACID A	ACID B		
0,1 mol·dm <sup>-3</sup> hydrochloric acid	1,0 mol·dm <sup>-3</sup> ethanoic (acetic) acid		

Which ONE of the following statements about the acids is CORRECT?

- A Acid A is weaker and more dilute than acid B.
- B Acid A is stronger and more concentrated than acid B.
- C Acid A is stronger but more dilute than acid B
- D Acid A is weaker and more concentrated than acid B.
- Ammonium sulphate (NH<sub>4</sub>)<sub>2</sub>SO<sub>4</sub>) is dissolved in water. Which ONE of the following statements regarding the solution which is formed, is CORRECT?
  - A pH = 7
  - B  $[H_3O^+] \cdot [OH^-] < 1 \times 10^{-14}$
  - C  $[H_3O^+] > [OH^-]$
  - D  $[H_3O^+] < [OH^-]$  (2)
- A solution of ethanoic acid (acetic acid) is titrated against a standard sodium hydroxide solution. Which ONE of the following indicators would be the most suitable for this titration?

	Indicator	pH range of the indicator
Α	Phenolphthalein	8,3 - 10
В	Methyl orange	3,1-4,4
С	Bromothymol blue	6,0-7,6
D	Universal indicator	Changes colour over a wide range of pH values

30

(2)

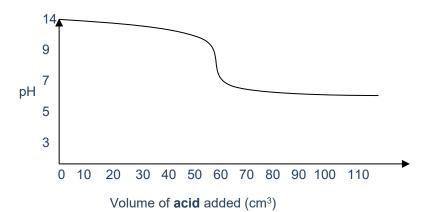
5	Which ONE is the conjugated acid of HC <sub>2</sub> O <sub>4</sub> -?						
	Α	$C_2O_4^{2-}$					
	В	OH-					
	С	$H_2C_2O_4$					
	D	$H_2C_2O_4$	(2)				
6	An a	aqueous solution that contains more hydronium ions than hydroxide ions is a(n)					
	Α	Basic solution					
	В	Acidic solution					
	С	Neutral solution					
	D	None of the above	(2)				
7	Acc	ording to the Brønsted-Lowry theory, a base					
	Α	dissociates in aqueous solution					
	В	raises the hydrogen ion concentration of an aqueous solution above $1.0 \times 10^{-7} \text{ mol.dm}^{-3}$ .					
	С	tastes bitter and feels slippery					
	D	accepts a proton during a collision with an acid	(2)				
8		ch ONE of the following species CANNOT act as a Brønsted-Lowry acid and a nsted-Lowry base?					
	Α	$H_2PO_4^-$					
	В	$H_2O$					
	С	HSO <sub>4</sub> -					
	D	CH₃COOH	(2)				

- 9 A sodium hydroxide (NaOH) solution of concentration 0,1 mol·dm<sup>·3</sup> is added dropwise to an ethanoic acid (CH<sub>3</sub>COOH) solution of concentration 0,1 mol·dm<sup>·3</sup>. Which ONE of the following substances will increase in concentration as sodium hydroxide is added dropwise?
  - A H<sub>3</sub>O<sup>+</sup>
  - B OH-
  - C CH<sub>3</sub>COO-
  - $D H_2O$  (2)
- 10 Consider the reversible reaction represented below:

$$CH_3COOH(aq) + OH^-(aq) \rightleftharpoons CH_3COO^-(aq) + H_2O(\ell)$$

The correct conjugate acid-base pair is:

- A CH<sub>3</sub>COOH and CH<sub>3</sub>COO-
- B CH<sub>3</sub>COOH and OH-
- C CH<sub>3</sub>COO- and H<sub>2</sub>O
- D  $CH_3COOH$  and  $H_2O$  (2)
- The graph (not drawn to scale) for pH versus volume for the titration of an unknown acid with a base was obtained, which ONE of the following combinations of base and acid best fits the graph?



- A Strong acid weak base
- B Weak acid strong base
- C Strong acid strong base
- D Weak acid weak base (2)

# 4.2 Structured Questions

- 1 Classify each of the following as strong acid or weak acid. Sulphuric acid, hydrochloric acid, carbonic acid.
- 2 State whether each of the following solutions can act as a Lowry-Brønsted acid or Lowry-Brønsted base. Give a reason for the answer.
  - (a) Ca(OH)<sub>2</sub>
  - (b) HBr
- 3 Give the formula of the conjugate acid or conjugate base for each of the following, indicate whether it is an acid (conjugate) or base (conjugate).
  - (a) H<sub>3</sub>O<sup>+</sup>
  - (b) Cl-
- 4 The  $K_a$  value of benzoic acid (C<sub>6</sub>H<sub>5</sub>COOH) at 25°C is 6,3 × 10<sup>-5</sup>. Can the acid be classified as a STRONG ACID or WEAK ACID? Explain.
- 5 Is the salt K<sub>2</sub>CO<sub>3</sub> acidic or basic? Use a balanced equation to explain/support the answer.
- 6 A student wishes to prepare 400 cm<sup>3</sup> of a 0,1 mol·dm<sup>-3</sup> LiOH solution from a 0,25 mol·dm<sup>-3</sup> solution. What volume of the 0,25 mol·dm<sup>-3</sup> solution must be diluted?
- The pH of a blood sample was measured using a pH meter, the pH was found to be 7,45. 7 Calculate the concentration of the hydroxide ions in the blood.
- 8 Sulphuric acid reacts with sodium hydroxide according to the balanced equation given below:

$$H_2SO_4(aq) + 2NaOH(aq) \rightleftharpoons Na_2SO_4(aq) + 2H_2O(\ell)$$

25 cm<sup>3</sup> of 0,3 mol·dm<sup>-3</sup> sulphuric acid is mixed with 25 cm<sup>3</sup> 0,3 mol·dm<sup>-3</sup> sodium hydroxide. Calculate the pH of the resulting mixture.

A 0,48 g sample of calcium carbonate reacts with 50 cm<sup>3</sup> of a 0,11 mol·dm<sup>-3</sup> of nitric acid 9 solution according to the balanced equation given below:

$$CaCO_3 + 2HNO_3 \rightarrow Ca(NO_3)_2 + H_2O + CO_2$$

Calculate the percentage purity of the CaCO<sub>3</sub>.

# 4.3 Typical Examination Questions

#### **QUESTION 1**

1.1 A bottle in a laboratory contains dilute sulphuric acid of unknown concentration. Learners wish to determine the concentration of the sulphuric acid solution. To do this they titrate the sulphuric acid against a standard potassium hydroxide solution of concentration 0.2 mol·dm<sup>-3</sup>.

The balanced equation for the reaction taking place is:

$$2KOH + H_2SO_4 \rightarrow K_2SO_4 + 2H_2O$$

1.1.1 What is a standard solution?

1.1.2 Calculate the mass of KOH which he must use to make 300 cm³ of a 0.2 mol·dm⁻³ KOH solution.(3)

1.1.3 Calculate the pH of the 0.2 mol·dm<sup>-3</sup> KOH solution. (5)

1.1.4 Which one of the indicators listed in the table below should he use in this titration? Explain your answer.

INDICATOR	рН
Methyl orange	2.9 – 4.0
Methyl red	4.4 – 6.0
Bromothymol blue	6.0 – 10.0
phenolpthalein	8.3 – 10.0

(2)

(1)

- 1.1.5 During the titration the learners find that 15 cm³ of the KOH solution neutralises 20 cm³ of the H<sub>2</sub>SO<sub>4</sub> solution. Calculate the concentration of the H<sub>2</sub>SO<sub>4</sub> solution.
- (4)
- 1.2 An impure sample of calcium oxalate, CaC<sub>2</sub>O<sub>4</sub>, with a mass of 0.803 g, is titrated with 15.70 cm<sup>3</sup> of a 0.101 mol·dm<sup>-3</sup> KMnO<sub>4</sub>.

The net reaction is...

$$2MnO_4^- + 5C_2O_4^{2-} + 16H^+ \rightarrow 2Mn^{2+} + 10CO_2 + 8H_2O$$

Calculate the percentage purity of the CaC<sub>2</sub>O<sub>4</sub> in the original sample. (6)

[21]



#### **QUESTION 2**

2.1 Sulphuric acid is a **strong** diprotic acid.

Define the term strong acid

(2)

(1)

- 2.2 HSO<sub>4</sub> can behave either as an acid or a base.
  - 2.2.1 Give the term that is used for substances such as HSO<sub>4</sub>
  - 2.2.2 Write down the balanced equation for the reaction of HSO<sub>4</sub> with H<sub>2</sub>O in which it acts as an acid. (2)
- 2.3 Calculate the pH of a Mg(OH)<sub>2</sub> solution with a concentration of 0,2 mol·dm<sup>-3</sup>.

  Assume that Mg(OH)<sub>2</sub> dissociates completely. (4)
- 2.4 Vinegar is (3 5) % ethanoic acid by mass, with the remaining mass being a solvent. To determine the percentage of ethanoic acid in a vinegar sample, it is titrated against a NaOH solution. The balanced equation for the reaction is:

$$CH_{3}COOH~(aq)~+~NaOH~(aq)~\rightarrow~CH_{3}COONa~(aq)~+~H_{2}O~(\ell)$$

A 10 g sample of vinegar is titrated against a 0,309 mol.dm<sup>-3</sup> NaOH solution.19,57 cm<sup>3</sup> of NaOH is required to reach end point.

- 2.4.1 Determine the mass of the ethanoic acid in the 10 g sample. (5)
- 2.4.2 Show by calculation that the percentage of the ethanoic acid is within the given range. (2)

The table below provides information of three different indicators:

INDICATOR	COLOUR CHANGE	COLOUR CHANGE pH
		RANGE
Methyl orange	Red – yellow	3,0 – 4,4
Bromothymol blue	Yellow – blue	6,0 – 7,6
Phenolphthalein	Colourless - pink	8,2 – 9,8

- 2.4.3 Use the information in the table above and choose a suitable indicator to use in the above titration. Give a reason for the answer. (2)
- 2.4.4 The ethanoate ions that form during the reaction, <u>react with water</u> according to the balanced equation below:

$$CH_3COO^{\text{-}} \; (aq) \; + \; H_2O \; (\ell) \; \rightleftharpoons \; CH_3COOH \; (aq) \; + \; OH^{\text{-}} \; (aq)$$

Write down the name of the process described by the underlined phrase. (1)

[19]

#### **QUESTION 3**

The acid HF ionises according to the following equation: 3.1

$$HF(aq) + H_2O(\ell) \rightleftharpoons H_3O^+(aq) + F^-(aq)$$

When a 0,10 mol·dm<sup>-3</sup> solution of HF is prepared, it is found that the concentration of the F<sup>-</sup> (ag) ions is 0,018 mol·dm<sup>-3</sup>. The temperature of the solution is 25 °C.

- Is HF a strong acid? (Write down only YES or NO.) (1)
- 3.1.2 Give a reason for the answer to QUESTION 3.1.1. (2)
- 3.2 0,50 dm<sup>3</sup> of a HCl solution of concentration **x** mol.dm<sup>-3</sup> is added to 0,80 dm<sup>3</sup> of a 0,25 mol·dm<sup>-3</sup> solution of NaOH. At the completion of the reaction, it is found that 0,12 mol of hydroxide ions (OH-) is present in the solution. The balanced equation for the reaction is:

$$HCl(aq) + NaOH(aq) \rightarrow NaCl(aq) + H2O(l)$$

- 3.2.1 Name the apparatus you will use to measure out the acid solution. (2)
- 3.2.2 Calculate **x**, the concentration of the HCl solution.
- 3.2.3 Calculate the concentration of the hydroxide ions (OH-) at the completion of the reaction. (3)
- 3.2.4 Calculate the pH of the solution at the completion of the reaction. (4)

[18]

(6)

#### **QUESTION 4**

4.1 During a lesson on acids and bases, a teacher wrote the following equations on the board:

$$HCl(g) + H_2O(g) \rightarrow H_3O^+(aq) + Cl^-(aq)....(I)$$

$$NH_3(aq) + H_2O(g) \rightleftharpoons NH_4^+(aq) + OH^-(aq)....(II)$$

- 4.1.1 Give the Lowry-Brönsted definition of a base. (2)
- 4.1.2 Which ONE of the compounds in reactions (I) and (II) is an ampholyte? (2)
- 4.2 Write down
  - 4.2.1 the meaning of the term diprotic acid. (2)
  - 4.2.2 the formula of a common diprotic acid. (2)

[8]

### 5. Solutions to Exercises

### 5.1 Solutions to Multiple Choice Questions

- 1 C, It's a strong acid it ionises completely, there will be more ions in the solution.
- 2 C, Acid A is a strong acid, Acid B is a weak acid and the concentration of Acid B is higher than the concentration of Acid A
- 3 C, a strong acid reacted with a weak base. (Hydrolysis)
- 4 A, a weak acid is titrated against a strong base.
- 5 C, H<sup>+</sup> was 'added' to make it an acid
- 6 B, it has a high concentration of hydronium ions.
- 7 D, a base is a proton acceptor.
- 8 D, it can only donate a proton, it cannot accept a proton.
- 9 B, the hydroxide ions are added.
- 10 A,  $CH_3COOH \rightleftharpoons H^+ + CH_3COO^-$
- B, the end point is above the pH of 7, a strong base reacted with a weak acid.

#### 5.2 Solutions to Structured Questions

- Sulphuric acid strong acid ✓
   Hydrochloric acid strong acid ✓
   Carbonic acid weak acid ✓
- - (b) It is an acid $\checkmark$ , it can donate a proton $\checkmark$ , HBr + H<sub>2</sub>O  $\rightleftharpoons$  H<sub>3</sub>O<sup>+</sup> + Br (4)
- 3 (a) H<sub>2</sub>O√ (conjugate base) a proton was 'removed', i.e., can accept a proton√
  - (b) HCl√ (conjugate acid) a proton was 'added', i.e., can donate a proton. ✓ (4)
- 4 Weak acid√, it has a low k<sub>a</sub> value√, it ionises incompletely. (2)
- 5  $CO_3^{2-} + H_2O \checkmark \rightleftharpoons HCO_3^{-} + OH^{-} \checkmark$ 
  - A strong base (OH⁻) was formed ✓ (A strong base reacted with a weak acid) (3)
- 6  $c_1V_1=c_2V_2$

$$(0,1)(400)\sqrt{=}(0,25)V_2\sqrt{}$$

$$V_2 = \frac{(0,1)(400)}{0,25}$$

$$=160 \text{ cm}^3 \checkmark$$
 (3)

7 pH = -log [H<sub>3</sub>O\*]
$$\checkmark$$
7,45 $\checkmark$ = -log [H<sub>3</sub>O\*] $\checkmark$ 
[H<sub>3</sub>O\*] = 10<sup>-7,46</sup>
= 3,548 × 10<sup>-8</sup> mol·dm<sup>-3</sup> $\checkmark$ 
[H<sub>3</sub>O\*][OH] = 1×10<sup>-14</sup> $\checkmark$ 
[OH] = 2,818 × 10<sup>-7</sup> mol·dm<sup>-3</sup> $\checkmark$ 
8 n(NaOH)=cV $\checkmark$  n(H<sub>2</sub>SO<sub>4</sub>)=cV = (0,3)(0,025) $\checkmark$  = 0,005 mol
NaOH is the limiting reactant.

$$\frac{n(H_2SO_4)_{macled}}{n(NaOH)} = \frac{1}{2} \checkmark$$

$$n(H_2SO_4)_{macled} = \frac{1}{2} \times 0,005$$
= 0,0025 mol
n(H<sub>2</sub>SO<sub>4</sub>)<sub>macled</sub> =  $\frac{1}{2} \times 0,005$ 
= 0,0025 mol
n(H<sub>2</sub>SO<sub>4</sub>)<sub>excess</sub> = 0,0075 – 0,0025 $\checkmark$  = 0,005 mol
$$c(H_2SO_4)_{excess} = 0,0075 - 0,0025 $\checkmark$  = 0,005 mol
$$c(H_2SO_4)_{excess} = 0,0075 - 0,0025 $\checkmark$  = 0,005 mol
$$c(H_2SO_4) = \frac{1}{V} \checkmark$$
=  $\frac{0,005}{0,05} \checkmark$ 
= 0,1 mol
$$c(H_2SO_4) = \frac{1}{V} \checkmark$$
=  $\frac{0,005}{0,05} \checkmark$ 
= 0,1 mol
$$c(H_2SO_4) = \frac{1}{V} \checkmark$$
=  $\frac{1}{V} \times 10^{-1} \times 10^{-$$$$$

=(0,11)(0,05)\$\square\$ =0,0055 mol

(7)

$$n(CaCO_3) = \frac{1}{2} \checkmark \times 0,0055$$

$$= 0,00275 \text{ mol}$$

$$n = \frac{m}{M}$$

$$0,00275 = \frac{m}{100 \checkmark}$$

$$m = 0,275 \text{ g}$$
% purity =  $\frac{\text{mass pure substance}}{\text{mass impure substance}} \times 100 \checkmark$ 

$$= \frac{0,275}{0,48} \checkmark \times 100$$

# 5.3 Solutions to Typical Examination Questions

#### **QUESTION 1**

1.1.1 A solution of known concentration.√ (1)

#### 1.1.2 **OPTION 1**

**=57,292 %**√

$$M(KOH) = 56 \text{ g} \cdot \text{mol}^{-1}$$
  
 $m = cMV\checkmark$   
= 0,2 x 56 x 0,3 \(\frac{1}{2}\)  
= 3,36 g\(\frac{1}{2}\)

#### **OPTION 2**

$$M(KOH) = 56 \text{ g} \cdot \text{mol}^{-1}$$
 $n = cV$ 
 $= 0.2 \times 0.3$ 
 $= 0.06$ 
 $m = nM$ 
 $= 0.06 \times 56 \checkmark$ 
 $= 3.36 \text{ g}\checkmark$ 
(3)

1.1.3 0,2 mol KOH yields 0,2 mol OH-

$$K_{w} = [H_{3}O^{+}][OH^{-}]\checkmark$$

$$10^{-14} = [H_{3}O^{+}](0,2)$$

$$[H_{3}O^{+}] = 5 \times 10^{-14}\checkmark$$

$$pH = -log[H_{3}O^{+}]\checkmark$$

$$= -log(5 \times 10^{-14}) \checkmark$$

$$= 13,3\checkmark$$



1.1.4 Bromothymol blue;√ H<sub>2</sub>SO<sub>4</sub> is a strong acid and KOH is a strong base√ The equivalence point will be at approximately pH = 7 which is the endpoint of bromothymol blue.

#### 1.1.5 **OPTION 1**

$$\begin{split} \left(\frac{n_a}{n_b}\right) &= \left(\frac{C_a V_a}{C_b V_b} \checkmark\right) \\ \left(\frac{1}{2}\right) \checkmark &= \frac{C_a \times 20}{0.2 \times 15} \checkmark \\ C_a &= 0.075 \text{mol·dm}^{-3} \checkmark \end{split}$$

#### **OPTION 2**

$$n(NaOH)=cV \checkmark$$
=0,2×0,015
=0,003 mol
$$\frac{n(H_2SO_4)}{n(NaOH)} = \frac{1}{2}$$

$$n(H_2SO_4) = \frac{1}{2}(0,003)\checkmark$$
=0,0015 mol
$$c = \frac{n}{V}$$
=  $\frac{0,0015}{0,020}$   $\checkmark$ 
=0,075 mol·dm<sup>-3</sup>  $\checkmark$ 

1.2 Moles of  $MnO_{4}$ :  $n = cV \checkmark$ 

$$= \frac{15,70 \times 0,101}{1000}$$
$$= 1,5857 \times 10^{-3} \text{ mol} \checkmark$$

Moles of 
$$C_2O_4^{2-} = \frac{5}{2} \times 1,5875 \times 10^{-3}$$
  
= 3,9643 × 10<sup>-3</sup> mol $\checkmark$   
n(CaC<sub>2</sub>O<sub>4</sub>) = n(C<sub>2</sub>O<sub>4</sub><sup>2-</sup>)  
m=nM

Mass of CaC<sub>2</sub>O<sub>4</sub> = 
$$3,9643 \times 10^{-3} \times 128$$
 \sqrt{=0,50743g}

Percentage of CaC<sub>2</sub>O<sub>4</sub> = 
$$\frac{0.50743}{0.803} \times 100$$
 \( = 63,19\% \sqrt{}

[21]

(4)

#### **QUESTION 2**

2.1 A strong acid is an acid that ionises completely in water ✓ to form a high concentration of H<sub>3</sub>O<sup>+</sup> ions. ✓

2.2.2 
$$HSO_4^- + H_2O \rightleftharpoons H_3O^+ + SO_4^{2-} \checkmark\checkmark$$
 (2)

#### 2.3 **OPTION 1**

$$[OH^{-}] = 0.4 \text{ mol·dm}^{-3} \checkmark (ratio 1:2) (Mg(OH)_{2} \rightarrow Mg^{2+} + 2OH^{-})$$

$$[H_3O^+][OH^-] = 1 \times 10^{-14} \checkmark$$

$$[H_3O^+]$$
 (0,4) = 1 x 10<sup>-14</sup>

$$[H_3O^+] = \frac{1 \times 10^{14}}{0.4}$$

$$= 2.5 \times 10^{-14} \text{ mol.dm}^{-3}$$

$$pH = -\log [H_3O^+] \checkmark$$

$$= -\log (2.5 \times 10^{-14})$$

$$= 13.6 \checkmark$$

#### **OPTION 2**

$$[OH^-] = 0.4 \text{ mol} \cdot \text{dm}^{-3} \checkmark \text{ (ratio)}$$

$$pOH = -log[OH^{-}] \checkmark = -log(0,4) = 0,4$$

$$pH + pOH = 14 \checkmark \tag{4}$$

2.4.1 CH<sub>3</sub>COOH + NaOH → CH<sub>3</sub>COONa + H<sub>2</sub>O

 $n_{NaOH} = c \times V \checkmark$ 

$$c = 0.309 \text{ mol} \cdot \text{dm}^{-3}$$

$$V = 0.01957 \text{ dm}^{-3}$$

$$= 6,05 \times 10^{-3} \text{ mol} \checkmark$$

$$m = n \times M_{CH_3COOH}$$
  $\checkmark$  (ratio 1:1)

= 
$$(6.05 \times 10^{-3}) \times 60 \checkmark$$

$$= 0.363 \text{ g} \checkmark$$
 (5)

### 2.4.2 % = $0.363 / 10 \times 100 = 3.63\% \checkmark \text{ Yes } \checkmark$ (2)

2.4.3 Phenolphthalein√

A weak acid reacted with a strong base ✓.

OR

pH of solution 
$$\approx \frac{6+13}{2} \approx 9.5$$
 (2)

2.4.4 Hydrolysis√ (1)

[19]

#### **QUESTION 3**

- 3.1.1 No√
  3.1.2 The acid did not ionise completely/it ionised incompletely, since
- 0,018 mol·dm<sup>-3</sup> < 0,10 mol·dm<sup>-3</sup>.√√ (2)
- 3.2.1 Burette ✓ ✓ (2)

3.2.2  $HC\ell(aq) + NaOH(aq) \rightarrow NaC\ell(aq) + H_2O(\ell)$ 

## 6. Examination guidance (Acids and Bases)

- In Acids and Bases a lot of stoichiometry which was learned in Grades 10 and 11 is used, for instance, calculating the number of moles if given masses, concentration, number of particles or gas volumes and using ratios in calculations of product formed, reactant used, etc. You must be able to use the formulae, n= m/M, n= V/Vm, n= N/NA, c= n/V to calculate the number of moles. You must revise your work on limiting reactants because some questions might involve limiting reactants.
- When doing multistep calculations e.g., when calculating the number of moles of NaOH,
   the formula should be as follows:

- When there are excess number of moles, initial number of moles, number of moles used/reacted, number of moles remaining, you should write a descriptor/label, e.g., n(NaOH)<sub>initial</sub>, n(NaOH)<sub>reacted/used</sub>, n(NaOH)<sub>excess/remaining</sub>, this will make it easy to identify what you have and what must be calculated/determined.
- When substituting values given in the question paper they should not be rounded off, they should be used as they were given in the question paper. E.g. if given 0,00687, substitute 0,00687 not 0,01.
- The formula  $c = \frac{m}{VM}$  should only be used when dealing with solutions, it should NOT be used for solids. Preferably use  $n = \frac{m}{M}$  first and then  $c = \frac{n}{V}$  (only for solutions).
- Always calculate the number of moles using relevant formulae, use ratios to find the
  unknown number of moles, one will always earn a mark for calculating the number of
  moles and using the ratios (Easy to Score Marks).
- To calculate the antilog, i.e., to calculate the concentration of  $[H_3O^+]$  in the pH formula, use 10 to the power of, e.g.  $10^{-7.6}$ . Most calculators have the button



### 7. Study and Examination Tips: Physical Sciences

- Always copy formulae correctly from the data sheet, do not rely on your memory.
- Substitute directly into the original formula, do not manipulate the formula before substituting.
- Rounding off should only be done at the final answer of a calculation. One should
  not round off in each step as it leads to an incorrect answer. The instruction in the paper
  reads a 'MINIMUM of TWO decimal digits' and NOT a 'MAXIMUM of TWO decimal
  digits', you may leave your answer with more than TWO decimal digits.
- Always start with a question you feel you will manage or in which you will score good marks.
- Learn the definitions as given in the examination guidelines.
- Practice definitions by writing all the terms down and then try to write the correct definitions without referring to your examination guidelines. Do that until you can write the definitions correctly without omitting key words.

#### 8 References

The following documents were used in the Development of this booklet:

- Physical Sciences Grade 10-12 CAPS document (DBE)
- Physical Sciences Examination Guidelines 2021 (DBE)
- Previous Grade 12 Question Papers (DBE)
- Grade 12 Preparatory Examination Papers (PEDs)

## 9 Acknowledgement

The Department of Basic Education (DBE) gratefully acknowledges the following officials for giving up their valuable time and families and for contributing their knowledge and expertise to develop this resource booklet for the children of our country, under very stringent conditions of COVID-19:

Writer: Mr Stanley M Mndawe (Subject Specialist, PED: Mpumalanga)

Reviewers: Mrs Thandeka P Hlongwane, Mr Sanele G Mncwango, Mr Magezi T Baloyi, Miss Linda Thyalibhongo

DBE Subject Specialist: Ms JSK Maharaj (Veena)

The development of the Study Guide was managed and coordinated by Ms Cheryl Weston and Dr Sandy Malapile



basic education

Department:
Basic Education
REPUBLIC OF SOUTH AFRICA

High Enrolment Self Study Guide Series
This publication is not for sale.
© Copyright Department of Basic Education
www.education.gov.za | Call Centre 0800 202 993